

#### Intake Totals

	06/01/20 to 06/30/20	06/01/21 to 06/30/21	Percent Change
risdictions	1,670	2,120	26.95%
Dogs	878	1,144	30.30%
Picked up by Animal Control	563	751	33.39%
Stray Animals	395	482	22.03%
Owner Surrenders	30	73	143.33%
Confiscations	138	196	42.03%
Dropped off at The Animal Foundation	315	393	24.76%
Stray Animals	269	283	5.20%
Owner Surrenders	21	79	276.19%
Adoption Returns	25	31	24.00%
Cats	589	733	24.45%
Picked up by Animal Control	221	385	74.21%
Stray Animals	129	251	94.57%
Owner Surrenders	31	76	145.16%
Confiscations	61	54	-11.48%
Born at TAF	0	4	400.00%
Dropped off at The Animal Foundation	368	348	-5.43%
Stray Animals	347	291	-16.14%
Owner Surrenders	10	45	350.00%
Adoption Returns	6	6	0.00%
Born at TAF	5	6	20.00%
Others	203	243	19.70%
Picked up by Animal Control	172	186	8.14%
Stray Animals	92	101	9.78%
Owner Surrenders	21	4	-80.95%
Confiscations	59	81	37.29%
Dropped off at The Animal Foundation	31	57	83.87%
Stray Animals	29	33	13.79%
Owner Surrenders	2	21	950.00%
Adoption Returns	0	1	100.00%
Born at TAF	0	2	200.00%



#### **Outcome Totals**

	06/01/20 to 06/30/20	06/01/21 to 06/30/21	Percent Change
urisdictions	1,512	1,685	11.44%
Dogs	817	931	13.95%
Adoption	327	319	-2.45%
Died	1	5	400.00%
Euthanasia	64	97	51.56%
Returned to Owner	307	349	13.68%
Transfer	118	161	36.44%
Cats	518	563	8.69%
Adoption	337	331	-1.78%
Died	5	35	600.00%
Euthanasia	64	57	-10.94%
Missing/Escaped	1	0	-100.00%
Returned to Owner	22	21	-4.55%
RTF	11	18	63.64%
SNR	41	63	53.66%
Transfer	37	38	2.70%
Others	177	191	7.91%
Adoption	40	69	72.50%
Died	13	14	7.69%
Euthanasia	61	54	-11.48%
Missing/Escaped	0	1	100.00%
Returned to Owner	10	10	0.00%
RTF	1	12	1,100.00%
Transfer	52	31	-40.38%



#### **Foster Statistics**

	06/01/20 to 06/30/20	06/01/21 to 06/30/21	Percent Change
risdictions			
Total			
Animals Sent to Foster	225	268	19.11%
Animal Returned from Foster	232	176	-24.14%
Foster Parents	98	118	20.41%
Avg. Time in Foster	38	31	-18.82%
Dogs			
Animals Sent to Foster	42	37	-11.90%
Animal Returned from Foster	34	44	29.41%
Foster Parents	27	22	-18.52%
Avg. Time in Foster	56	20	-65.05%
Cats			
Animals Sent to Foster	174	228	31.03%
Animal Returned from Foster	194	125	-35.57%
Foster Parents	72	96	33.33%
Avg. Time in Foster	34	34	2.09%
Others			
Animals Sent to Foster	9	3	-66.67%
Animal Returned from Foster	4	7	75.00%
Foster Parents	5	1	-80.00%
Avg. Time in Foster	67	29	-56.50%

#### Foster to Adopt Statistics

	06/01/20 to 06/30/20	06/01/21 to 06/30/21	Percent Change
urisdictions			
Total			
Animals Sent to Foster to Adopt	30	202	573.33%
Animal Returned from Foster to Adopt	34	98	188.24%
Foster to Adopt Parents	28	193	589.29%
Avg. Time in Foster to Adopt	13	21	61.77%
Dogs			
Animals Sent to Foster to Adopt	29	118	306.90%
Animal Returned from Foster to Adopt	33	33	0.00%
Foster to Adopt Parents	27	114	322.22%
Avg. Time in Foster to Adopt	13	12	-9.25%
Cats			
Animals Sent to Foster to Adopt	1	80	7,900.00%
Animal Returned from Foster to Adopt	1	65	6,400.00%
Foster to Adopt Parents	1	75	7,400.00%
Avg. Time in Foster to Adopt	9	25	186.72%
Others			
Animals Sent to Foster to Adopt	0	3	300.00%
Animal Returned from Foster to Adopt			
Foster to Adopt Parents	0	3	300.00%
Avg. Time in Foster to Adopt	0	0	0.00%



### **Shelter Surgery Totals**

	6/1/2020 to 6/30/2020	6/1/2021 to 6/30/2021	Percent Change	
All Jurisdictions	880	703	-20.11%	
Dogs	327	331	1.22%	
Spay/Neuter	318	331	4.09%	
Adoption	222	176	-20.72%	
Transfer to Partner	34	33	-2.94%	
Returned to Owner	38	106	178.95%	
Foster	21	11	-47.62%	
Other Outcomes	3	5	66.67%	
Other Surgery	9	0	-100.00%	
Adoption	4	0	-100.00%	
Transfer to Partner	1	0	-100.00%	
Returned to Owner	1	0	-100.00%	
Foster	3	0	-100.00%	
Cats	533	349	-34.52%	
Spay/Neuter	524	349	-33.40%	
Adoption	269	237	-11.90%	
Transfer to Partner	8	5	-37.50%	
Returned to Owner	27	8	-70.37%	
SNR	43	22	-48.84%	
TNR	149	0	-100.00%	
Foster	15	40	166.67%	
Other Outcomes	13	37	184.62%	
Other Surgery	9	0	-100.00%	
Adoption	1	0	-100.00%	
SNR	1	0	-100.00%	
TNR	2	0	-100.00%	
Foster	2	0	-100.00%	
Other Outcomes	3	0	-100.00%	
Others	20	23	15.00%	
Spay/Neuter	20	23	15.00%	
Adoption	16	15	-6.25%	
Transfer to Partner	0	4	400.00%	
Foster	2	1	-50.00%	
Other Outcomes	2	3	50.00%	

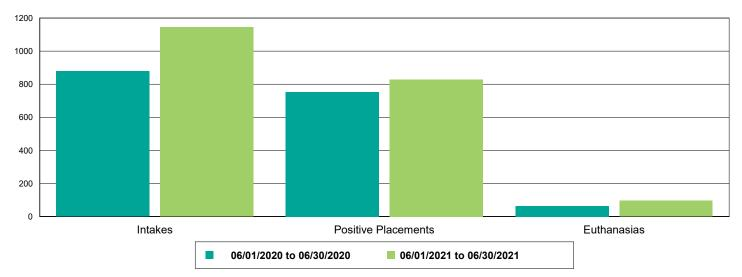


#### **Public Services**

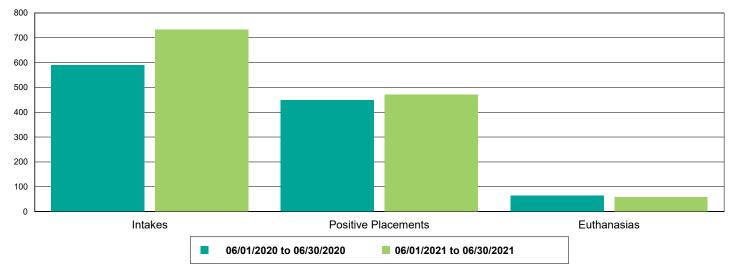
	06/01/20 to 06/30/20	06/01/21 to 06/30/21	Percent Change
Dogs	594	420	-29.29%
Owner Requested Euthanasia	187	122	-34.76%
Vaccine Clinic - Microchips Implanted	27	31	14.81%
Vaccine Clinic - Animals Vaccinated	405	285	-29.63%
Bordetella	178	130	-26.97%
DAPPv	348	249	-28.45%
Deworming	142	123	-13.38%
K9 FLU BIVALENT	0	1	100.00%
Rabies	267	175	-34.46%
Cats	128	98	-23.44%
Owner Requested Euthanasia	51	30	-41.18%
Vaccine Clinic - Microchips Implanted	6	4	-33.33%
Vaccine Clinic - Animals Tested	3	0	-100.00%
FELV/FIV	3	0	-100.00%
Vaccine Clinic - Animals Vaccinated	77	68	-11.69%
Deworming	35	34	-2.86%
FeLV	7	1	-85.71%
FRCPC	69	66	-4.35%
Rabies	38	49	28.95%
Others	1	5	400.00%
Owner Requested Euthanasia	1	5	400.00%



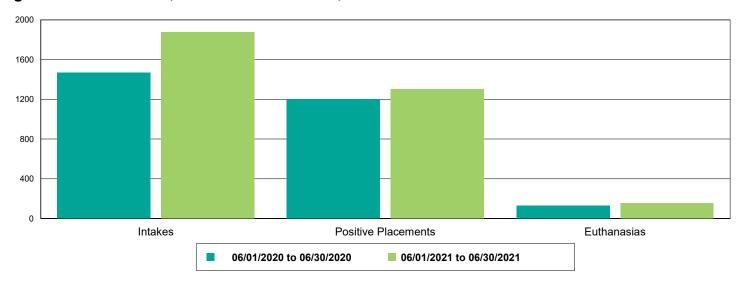
#### Dog Intakes, Positive Placements, and Euthanasias



#### Cat Intakes, Positive Placements, and Euthanasias

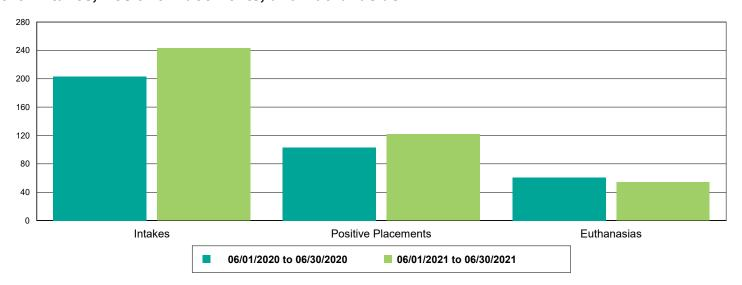


#### Dogs And Cats Intakes, Positive Placements, and Euthanasias





#### Other Intakes, Positive Placements, and Euthanasias





### Live Release, Euthanasia, and Adoption Return Rates

	06/01/20 to 06/30/20	06/01/21 to 06/30/21	Percent Change
urisdictions			
Total			
Live Release Rate	86.18%	84.39%	-2.07%
Euthanasia Rate	12.50%	12.34%	-1.25%
Adoption Return Rate	4.40%	5.29%	20.02%
Dogs and Cats			
Live Release Rate	89.89%	87.01%	-3.20%
Euthanasia Rate	9.59%	10.31%	7.51%
Adoption Return Rate	4.67%	5.69%	21.93%
Young (<= 5 mo)			
Live Release Rate	94.57%	86.17%	-8.88%
Euthanasia Rate	4.13%	5.93%	43.33%
Adoption Return Rate	1.00%	2.03%	102.71%
Adult (>= 6 mo)			
Live Release Rate	87.97%	87.33%	-0.74%
Euthanasia Rate	11.81%	11.94%	1.04%
Adoption Return Rate	7.67%	8.73%	13.83%
Dogs			
Live Release Rate	92.04%	89.04%	-3.26%
Euthanasia Rate	7.83%	10.42%	33.00%
Adoption Return Rate	7.65%	9.72%	27.11%
Young (<= 5 mo)			
Live Release Rate	100.00%	98.48%	-1.52%
Euthanasia Rate	0.00%	0.00%	0.00%
Adoption Return Rate	0.00%	5.41%	540.54%
Adult (>= 6 mo)			
Live Release Rate	91.42%	88.32%	-3.39%
Euthanasia Rate	8.44%	11.21%	32.81%
Adoption Return Rate	8.25%	10.28%	24.64%
Cats			
Live Release Rate	86.49%	83.66%	-3.27%
Euthanasia Rate	12.36%	10.12%	-18.06%
Adoption Return Rate	1.78%	1.81%	1.81%
Young (<= 5 mo)			
Live Release Rate	93.60%	83.78%	-10.49%
Euthanasia Rate	4.88%	7.08%	45.13%
Adoption Return Rate	1.09%	1.55%	42.12%
Adult (>= 6 mo)			
Live Release Rate	74.21%	83.48%	12.49%
Euthanasia Rate	25.26%	14.73%	-41.69%
Adoption Return Rate	4.84%	2.74%	-43.38%
Others			
Live Release Rate	58.19%	63.87%	9.76%
Euthanasia Rate	34.46%	28.27%	-17.96%



Young (<= 5 mo)			
Live Release Rate	85.00%	92.31%	8.60%
Euthanasia Rate	15.00%	7.69%	-48.72%
Adoption Return Rate	0.00%	0.00%	0.00%
Adult (>= 6 mo)			
Live Release Rate	54.78%	61.80%	12.82%
Euthanasia Rate	36.94%	29.78%	-19.40%
Adoption Return Rate	0.00%	1.64%	163.93%