

Intake Totals

	06/01/18 to 06/30/18	06/01/19 to 06/30/19	Percent Change
All Jurisdictions	2,315	2,709	17.02%
Dogs	1,321	1,523	15.29%
Picked up by Animal Control	777	846	8.88%
Stray Animals	535	541	1.12%
Owner Surrenders	42	99	135.71%
Confiscations	200	206	3.00%
Dropped off at The Animal Foundation	544	677	24.45%
Stray Animals	436	485	11.24%
Owner Surrenders	72	153	112.50%
Adoption Returns	36	39	8.33%
Cats	816	986	20.83%
Picked up by Animal Control	283	332	17.31%
Stray Animals	218	250	14.68%
Owner Surrenders	9	17	88.89%
Confiscations	56	65	16.07%
Dropped off at The Animal Foundation	533	654	22.70%
Stray Animals	494	548	10.93%
Owner Surrenders	33	88	166.67%
Adoption Returns	6	16	166.67%
Born at TAF	0	2	200.00%
Others	178	200	12.36%
Picked up by Animal Control	121	89	-26.45%
Stray Animals	110	78	-29.09%
Confiscations	11	10	-9.09%
Born at TAF	0	1	100.00%
Dropped off at The Animal Foundation	57	111	94.74%
Stray Animals	51	84	64.71%
Owner Surrenders	5	19	280.00%
Born at TAF	1	8	700.00%



Outcome Totals

	06/01/18 to 06/30/18	06/01/19 to 06/30/19	Percent Change
I Jurisdictions	2,309	2,514	8.88%
Dogs	1,344	1,454	8.18%
Adoption	561	616	9.80%
Died	2	5	150.00%
Euthanasia	165	172	4.24%
Returned to Owner	368	428	16.30%
Transfer	248	233	-6.05%
Cats	770	889	15.45%
Adoption	427	445	4.22%
Died	8	31	287.50%
Euthanasia	126	149	18.25%
Missing/Escaped	6	1	-83.33%
Returned to Owner	33	35	6.06%
RTF	13	32	146.15%
SNR	57	151	164.91%
Transfer	100	45	-55.00%
Others	195	171	-12.31%
Adoption	56	63	12.50%
Died	29	11	-62.07%
Euthanasia	62	71	14.52%
Missing/Escaped	1	0	-100.00%
Returned to Owner	6	1	-83.33%
RTF	8	3	-62.50%
Transfer	33	22	-33.33%



Foster Statistics

	06/01/18 to 06/30/18	06/01/19 to 06/30/19	Percent Change
risdictions			
Total			
Animals Sent to Foster	287	462	60.98%
Animal Returned from Foster	340	415	22.06%
Foster Parents	128	212	65.63%
Avg. Time in Foster	28	26	-7.47%
Dogs			
Animals Sent to Foster	79	103	30.38%
Animal Returned from Foster	78	119	52.56%
Foster Parents	51	86	68.63%
Avg. Time in Foster	14	17	25.81%
Cats			
Animals Sent to Foster	201	337	67.66%
Animal Returned from Foster	255	287	12.55%
Foster Parents	75	128	70.67%
Avg. Time in Foster	32	29	-7.95%
Others			
Animals Sent to Foster	7	22	214.29%
Animal Returned from Foster	7	9	28.57%
Foster Parents	3	6	100.00%
Avg. Time in Foster	32	18	-45.70%



Shelter Surgery Totals

All Jurisdictions 1,261 1,391 10.31% Dogs 599 639 6.68% Spay/Neuter 594 632 6.40% Adoption 342 367 7.31% Transfer to Partner 101 82 -18.81% Returned to Owner 129 141 9.30% Foster 15 40 166.67% Other Outcomes 7 2 -71.43% Other Surgery 5 7 40.00% Adoption 1 1 0.00%	
Spay/Neuter 594 632 6.40% Adoption 342 367 7.31% Transfer to Partner 101 82 -18.81% Returned to Owner 129 141 9.30% Foster 15 40 166.67% Other Outcomes 7 2 -71.43% Other Surgery 5 7 40.00% Adoption 1 1 0.00% Transfer to Partner 1 4 300.00%	
Adoption 342 367 7.31% Transfer to Partner 101 82 -18.81% Returned to Owner 129 141 9.30% Foster 15 40 166.67% Other Outcomes 7 2 -71.43% Other Surgery 5 7 40.00% Adoption 1 1 0.00% Transfer to Partner 1 4 300.00%	
Transfer to Partner 101 82 -18.81% Returned to Owner 129 141 9.30% Foster 15 40 166.67% Other Outcomes 7 2 -71.43% Other Surgery 5 7 40.00% Adoption 1 1 0.00% Transfer to Partner 1 4 300.00%	
Returned to Owner 129 141 9.30% Foster 15 40 166.67% Other Outcomes 7 2 -71.43% Other Surgery 5 7 40.00% Adoption 1 1 0.00% Transfer to Partner 1 4 300.00%	
Foster 15 40 166.67% Other Outcomes 7 2 -71.43% Other Surgery 5 7 40.00% Adoption 1 1 0.00% Transfer to Partner 1 4 300.00%	
Other Outcomes 7 2 -71.43% Other Surgery 5 7 40.00% Adoption 1 1 0.00% Transfer to Partner 1 4 300.00%	
Other Surgery 5 7 40.00% Adoption 1 1 0.00% Transfer to Partner 1 4 300.00%	
Adoption 1 1 0.00% Transfer to Partner 1 4 300.00%	
Transfer to Partner14300.00%	
Returned to Owner 3 1 -66.67%	
Foster 0 1 100.00%	
Cats 624 742 18.91%	
Spay/Neuter 617 740 19.94%	
Adoption 365 356 -2.47%	
Transfer to Partner 10 4 -60.00%	
Returned to Owner5620.00%	
SNR 61 146 139.34%	
TNR 159 184 15.72%	
Foster 15 43 186.67%	
Other Outcomes 2 1 -50.00%	
Other Surgery 7 2 -71.43%	
Adoption 1 0 -100.00%	
Transfer to Partner 1 0 -100.00%	
Returned to Owner 2 0 -100.00%	
TNR 1 1 0.00%	
RTF 1 1 0.00%	
Foster 1 0 -100.00%	
Others 38 10 -73.68%	
Spay/Neuter 36 10 -72.22%	
Adoption 28 10 -64.29%	
Transfer to Partner70-100.00%	
Other Outcomes 1 0 -100.00%	
Other Surgery 2 0 -100.00%	
Adoption 1 0 -100.00%	
Other Outcomes 1 0 -100.00%	



Public Services

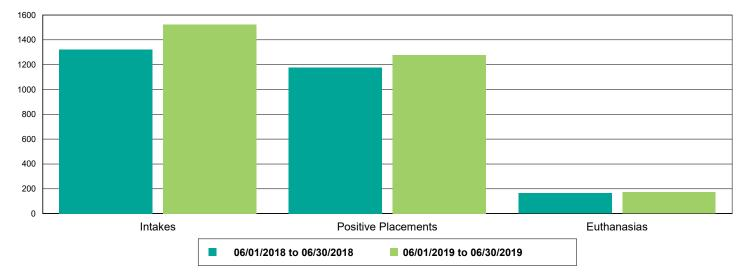
	06/01/18 to 06/30/18	06/01/19 to 06/30/19	Percent Change	
Dogs	1,635	1,875	14.68%	
Owner Requested Euthanasia	193	183	-5.18%	
Public S/N Clinic - Microchips Implanted	128	44	-65.63%	
Public S/N Clinic - Surgeries	200	154	-23.00%	
Public S/N Clinic - Animals Vaccinated	123	83	-32.52%	
Bordetella	120	71	-40.83%	
DAPPv	114	75	-34.21%	
Deworming	18	9	-50.00%	
Rabies	101	64	-36.63%	
Vaccine Clinic - Microchips Implanted	273	228	-16.48%	
Vaccine Clinic - Animals Vaccinated	1,203	1,488	23.69%	
Bordetella	885	873	-1.36%	
DAPPv	1,085	1,334	22.95%	
Deworming	545	702	28.81%	
K9 H3N2	132	75	-43.18%	
Rabies	648	815	25.77%	
Cats	295	338	14.58%	
Owner Requested Euthanasia	51	40	-21.57%	
Public S/N Clinic - Feline Testing - Cats Tested	1	27	2,600.00%	
Public S/N Clinic - Microchips Implanted	46	48	4.35%	
Public S/N Clinic - Surgeries	67	91	35.82%	
Public S/N Clinic - Animals Vaccinated	61	76	24.59%	
Deworming	10	9	-10.00%	
FeLV	19	47	147.37%	
FRCPC	61	76	24.59%	
Rabies	56	47	-16.07%	
Vaccine Clinic - Microchips Implanted	46	37	-19.57%	
Vaccine Clinic - Animals Vaccinated	166	201	21.08%	
Deworming	43	92	113.95%	
FeLV	42	56	33.33%	
FRCPC	141	193	36.88%	
Rabies	95	117	23.16%	
Others	2	16	700.00%	
Owner Requested Euthanasia	2	3	50.00%	
Public S/N Clinic - Surgeries	1	11	1,000.00%	
Vaccine Clinic - Microchips Implanted	1	1	0.00%	



Current Inventory as of 01/15/2020 10:15

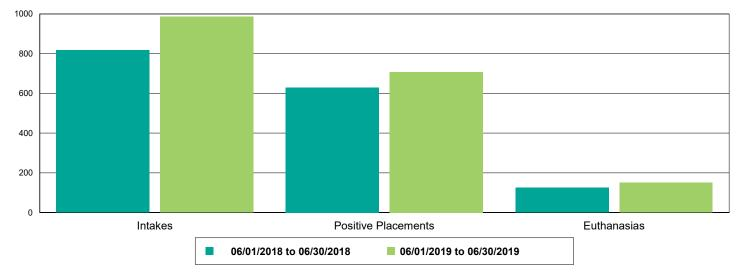
All Jurisdictions	659	
Cats	170	
BUNGALOWS	14	
EAC	4	
FOSTER	95	
LIED	56	
OFFSITE	1	
Dogs	429	
BUNGALOWS	99	
EAC	17	
FOSTER	107	
LIED	189	
OFFSITE	6	
WVC	<u> </u>	
Others	60	
FOSTER	22	
LIED	32	
OFFSITE	5	
TENT	1	



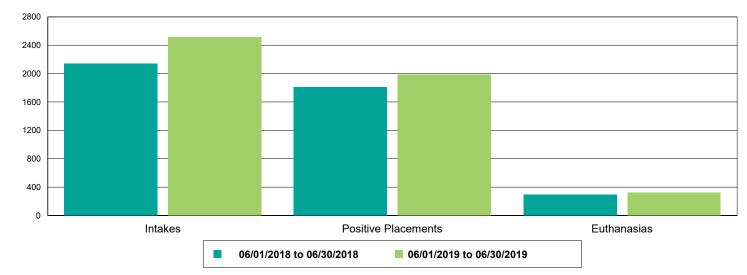


Dog Intakes, Positive Placements, and Euthanasias

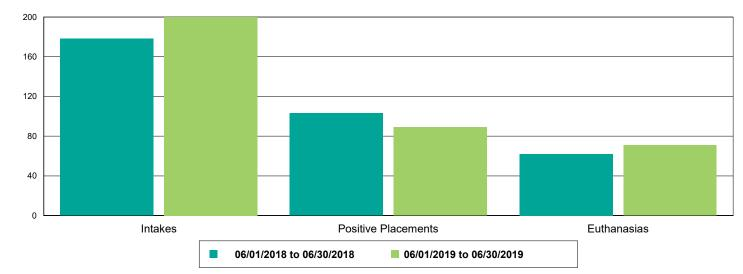
Cat Intakes, Positive Placements, and Euthanasias



Dogs And Cats Intakes, Positive Placements, and Euthanasias







Other Intakes, Positive Placements, and Euthanasias



Live Release, Euthanasia, and Adoption Return Rates

risdictions			
Total			
Live Release Rate	84.04%	83.58%	-0.55%
Euthanasia Rate	14.56%	14.67%	0.78%
Adoption Return Rate	4.13%	5.03%	21.78%
Dogs and Cats			
Live Release Rate	85.48%	84.73%	-0.88%
Euthanasia Rate	13.77%	13.69%	-0.51%
Adoption Return Rate	4.25%	5.18%	21.94%
Young (<= 5 mo)			
Live Release Rate	88.95%	83.93%	-5.64%
Euthanasia Rate	8.80%	11.11%	26.24%
Adoption Return Rate	1.83%	1.57%	-14.29%
Adult (>= 6 mo)			
Live Release Rate	84.30%	84.99%	0.82%
Euthanasia Rate	15.44%	14.55%	-5.76%
Adoption Return Rate	5.79%	7.23%	24.93%
Dogs			
Live Release Rate	87.57%	87.84%	0.30%
Euthanasia Rate	12.28%	11.82%	-3.71%
Adoption Return Rate	6.42%	6.33%	-1.34%
Young (<= 5 mo)			
Live Release Rate	93.88%	93.53%	-0.38%
Euthanasia Rate	6.12%	5.76%	-6.00%
Adoption Return Rate	1.52%	0.00%	-100.00%
Adult (>= 6 mo)			
Live Release Rate	87.08%	87.23%	0.18%
Euthanasia Rate	12.76%	12.46%	-2.34%
Adoption Return Rate	7.07%	6.98%	-1.33%
Cats			
Live Release Rate	81.82%	79.64%	-2.66%
Euthanasia Rate	16.36%	16.76%	2.42%
Adoption Return Rate	1.41%	3.60%	155.88%
Young (<= 5 mo)			
Live Release Rate	87.84%	80.94%	-7.86%
Euthanasia Rate	9.40%	12.78%	35.91%
Adoption Return Rate	1.89%	1.84%	-2.76%
Adult (>= 6 mo)			
Live Release Rate	73.95%	78.33%	5.92%
Euthanasia Rate	25.45%	20.77%	-18.40%
Adoption Return Rate	0.00%	8.40%	840.34%
Others			
Live Release Rate	52.82%	52.05%	-1.46%
Euthanasia Rate	31.79%	41.52%	30.59%
Adoption Return Rate	0.00%	0.00%	0.00%



Young (<= 5 mo)			
Live Release Rate	72.22%	33.33%	-53.85%
Euthanasia Rate	22.22%	33.33%	50.00%
Adoption Return Rate	0.00%	0.00%	0.00%
Adult (>= 6 mo)			
Live Release Rate	50.85%	52.73%	3.70%
Euthanasia Rate	32.77%	41.82%	27.62%
Adoption Return Rate	0.00%	0.00%	0.00%