

Intake Totals

	12/01/18 to 12/31/18	12/01/19 to 12/31/19	Percent Change
Jurisdictions	1,872	1,948	4.06%
Dogs	1,356	1,315	-3.02%
Picked up by Animal Control	761	757	-0.53%
Stray Animals	504	506	0.40%
Owner Surrenders	47	92	95.74%
Confiscations	210	159	-24.29%
Dropped off at The Animal Foundation	595	558	-6.22%
Stray Animals	439	449	2.28%
Owner Surrenders	110	71	-35.45%
Adoption Returns	46	38	-17.39%
Cats	417	505	21.10%
Picked up by Animal Control	152	200	31.58%
Stray Animals	103	136	32.04%
Owner Surrenders	0	8	800.00%
Confiscations	49	56	14.29%
Dropped off at The Animal Foundation	265	305	15.09%
Stray Animals	200	251	25.50%
Owner Surrenders	54	41	-24.07%
Adoption Returns	6	13	116.67%
Born at TAF	5	0	-100.00%
Others	99	128	29.29%
Picked up by Animal Control	73	51	-30.14%
Stray Animals	33	34	3.03%
Owner Surrenders	2	8	300.00%
Confiscations	38	9	-76.32%
Dropped off at The Animal Foundation	26	77	196.15%
Stray Animals	25	57	128.00%
Owner Surrenders	1	7	600.00%
Adoption Returns	0	2	200.00%
Born at TAF	0	11	1,100.00%



Outcome Totals

	12/01/18 to 12/31/18	12/01/19 to 12/31/19	Percent Change
Jurisdictions	2,073	2,231	7.62%
Dogs	1,416	1,325	-6.43%
Adoption	700	643	-8.14%
Died	4	5	25.00%
Euthanasia	136	105	-22.79%
Missing/Escaped	1	2	100.00%
Returned to Owner	355	392	10.42%
Transfer	220	178	-19.09%
Cats	563	738	31.08%
Adoption	306	439	43.46%
Died	2	3	50.00%
Euthanasia	66	69	4.55%
Returned to Owner	28	27	-3.57%
RTF	11	38	245.45%
SNR	64	128	100.00%
Transfer	86	34	-60.47%
Others	94	168	78.72%
Adoption	63	114	80.95%
Died	2	4	100.00%
Euthanasia	11	27	145.45%
Missing/Escaped	1	1	0.00%
Returned to Owner	5	1	-80.00%
RTF	3	0	-100.00%
Transfer	9	21	133.33%



Foster Statistics

	12/01/18 to 12/31/18	12/01/19 to 12/31/19	Percent Change
risdictions			
Total			
Animals Sent to Foster	175	276	57.71%
Animal Returned from Foster	205	413	101.46%
Foster Parents	153	171	11.76%
Avg. Time in Foster	36	46	26.55%
Dogs			
Animals Sent to Foster	133	182	36.84%
Animal Returned from Foster	97	186	91.75%
Foster Parents	117	130	11.11%
Avg. Time in Foster	17	23	36.41%
Cats			
Animals Sent to Foster	36	72	100.00%
Animal Returned from Foster	108	190	75.93%
Foster Parents	31	36	16.13%
Avg. Time in Foster	54	74	36.48%
Others			
Animals Sent to Foster	6	22	266.67%
Animal Returned from Foster	0	37	3,700.00%
Foster Parents	6	9	50.00%
Avg. Time in Foster	0	19	1,925.68%



Shelter Surgery Totals

	12/1/2018 to 12/31/201	12/1/2019 to 12/31/201	Percent Change
risdictions	1,126	1,265	12.34%
Dogs	690	661	-4.20%
Spay/Neuter	684	649	-5.12%
Adoption	430	387	-10.00%
Transfer to Partner	80	84	5.00%
Returned to Owner	117	108	-7.69%
Foster	56	64	14.29%
Other Outcomes	1	6	500.00%
Other Surgery	6	12	100.00%
Adoption	1	4	300.00%
Transfer to Partner	1	0	-100.00%
Returned to Owner	2	2	0.00%
Foster	2	5	150.00%
Other Outcomes	0	1	100.00%
Cats	428	590	37.85%
Spay/Neuter	428	582	35.98%
Adoption	167	269	61.08%
Transfer to Partner	17	8	-52.94%
Returned to Owner	4	5	25.00%
SNR	67	132	97.01%
TNR	132	138	4.55%
RTF	0	1	100.00%
Foster	41	23	-43.90%
Other Outcomes	0	6	600.00%
Other Surgery	0	8	800.00%
Adoption	0	3	300.00%
Returned to Owner	0	1	100.00%
SNR	0	2	200.00%
Foster	0	2	200.00%
Others	8	14	75.00%
Spay/Neuter	8	14	75.00%
Adoption	7	13	85.71%
Transfer to Partner	0	1	100.00%
	<u> </u>		



Public Services

	12/01/18 to 12/31/18	12/01/19 to 12/31/19	Percent Change	
Dogs	1,646	1,454	-11.66%	
Owner Requested Euthanasia	172	182	5.81%	
Public S/N Clinic - Microchips Implanted	57	62	8.77%	
Public S/N Clinic - Surgeries	184	148	-19.57%	
Public S/N Clinic - Animals Vaccinated	58	100	72.41%	
Bordetella	51	82	60.78%	
DAPPv	49	93	89.80%	
Deworming	16	42	162.50%	
Rabies	51	78	52.94%	
Vaccine Clinic - Microchips Implanted	104	96	-7.69%	
Vaccine Clinic - Animals Vaccinated	1,331	1,119	-15.93%	
Bordetella	859	500	-41.79%	
DAPPv	1,265	1,041	-17.71%	
Deworming	803	559	-30.39%	
K9 H3N2	74	16	-78.38%	
Rabies	805	617	-23.35%	
Cats	219	291	32.88%	
Owner Requested Euthanasia	41	45	9.76%	
Public S/N Clinic - Feline Testing - Cats Tested	8	2	-75.00%	
Public S/N Clinic - Microchips Implanted	20	35	75.00%	
Public S/N Clinic - Surgeries	57	86	50.88%	
Public S/N Clinic - Animals Vaccinated	38	73	92.11%	
Deworming	7	35	400.00%	
FeLV	11	11	0.00%	
FRCPC	38	52	36.84%	
Rabies	33	61	84.85%	
Vaccine Clinic - Microchips Implanted	12	12	0.00%	
Vaccine Clinic - Animals Vaccinated	131	162	23.66%	
Deworming	52	53	1.92%	
FeLV	29	25	-13.79%	
FRCPC	127	84	-33.86%	
FVRCP	0	52	5,200.00%	
Rabies	79	103	30.38%	
Others	2	2	0.00%	_
		2		

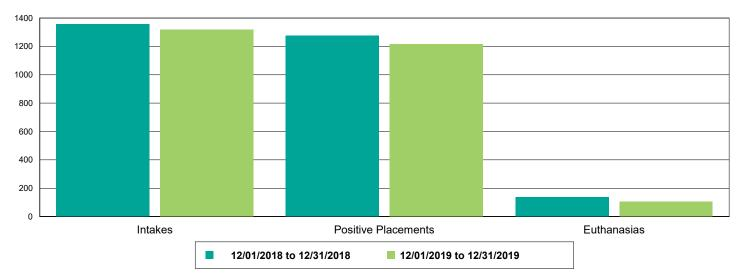


Current Inventory as of 01/14/2020 18:54

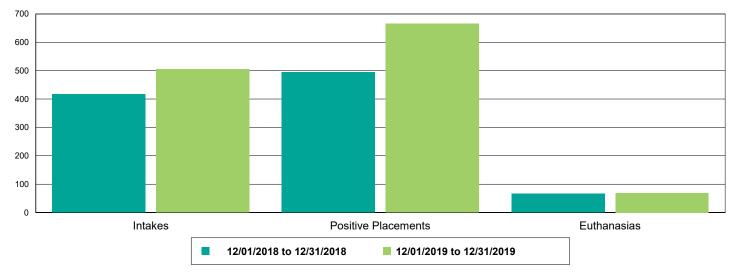
l Jurisdictions	627
Cats	167
BUNGALOWS	14
EAC	4
FOSTER	9 <u>5</u>
LIED	53
OFFSITE	1
Dogs	400
BUNGALOWS	92
EAC	<u></u>
FOSTER	
LIED	
OFFSITE	<u>6</u>
wvc	<u>11</u>
Others	60
FOSTER	22
LIED	32
OFFSITE	<u>5</u>
TENT	<u></u>



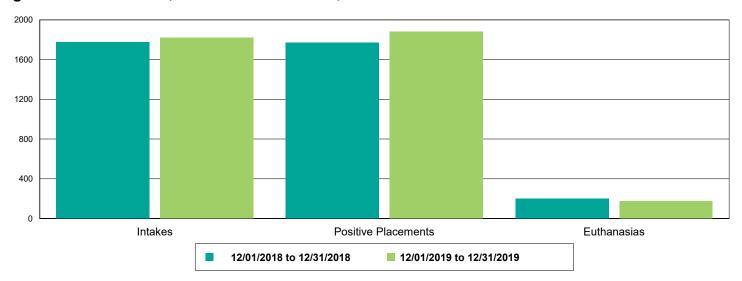
Dog Intakes, Positive Placements, and Euthanasias



Cat Intakes, Positive Placements, and Euthanasias

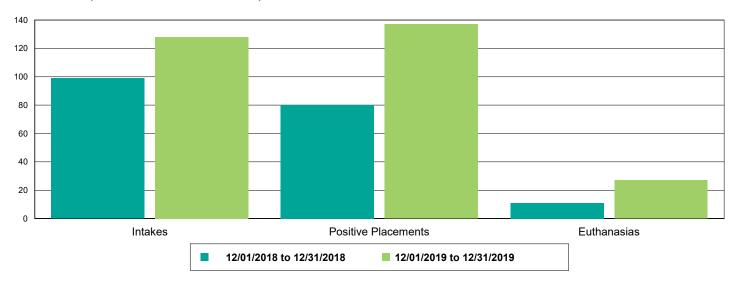


Dogs And Cats Intakes, Positive Placements, and Euthanasias





Other Intakes, Positive Placements, and Euthanasias





Live Release, Euthanasia, and Adoption Return Rates

	12/01/18 to 12/31/18	12/01/19 to 12/31/19	Percent Change
risdictions			
Total			
Live Release Rate	89.34%	90.70%	1.52%
Euthanasia Rate	10.24%	8.72%	-14.83%
Adoption Return Rate	5.01%	4.64%	-7.36%
Dogs and Cats			
Live Release Rate	89.44%	91.09%	1.85%
Euthanasia Rate	10.21%	8.43%	-17.45%
Adoption Return Rate	5.17%	4.80%	-7.20%
Young (<= 5 mo)			
Live Release Rate	95.36%	96.91%	1.63%
Euthanasia Rate	3.38%	2.16%	-36.00%
Adoption Return Rate	1.63%	2.67%	63.87%
Adult (>= 6 mo)			
Live Release Rate	88.63%	90.01%	1.55%
Euthanasia Rate	11.14%	9.59%	-13.87%
Adoption Return Rate	5.96%	5.47%	-8.16%
Dogs			-
Live Release Rate	90.04%	91.56%	1.69%
Euthanasia Rate	9.60%	7.91%	-17.62%
Adoption Return Rate	6.57%	6.05%	-7.99%
Young (<= 5 mo)	0.0170	2.0070	1.0070
• , , ,	04.120/	06 990/	2.020/
Live Release Rate Euthanasia Rate	94.12% 1.47%	96.88% 1.56%	2.93% 6.25%
Adoption Return Rate	0.00%	0.00%	0.23%
_	0.0070	0.0070	0.0070
Adult (>= 6 mo)			
Live Release Rate	89.84%	91.29%	1.62%
Euthanasia Rate	10.01%	8.23%	-17.78%
Adoption Return Rate	7.03%	6.52%	-7.28%
Cats			
Live Release Rate	87.92%	90.24%	2.64%
Euthanasia Rate	11.72%	9.35%	-20.25%
Adoption Return Rate	1.96%	2.96%	51.03%
Young (<= 5 mo)			
Live Release Rate	95.86%	96.92%	1.11%
Euthanasia Rate	4.14%	2.31%	-44.29%
Adoption Return Rate	2.17%	3.26%	49.77%
Adult (>= 6 mo)			
Live Release Rate	84.52%	86.61%	2.48%
Euthanasia Rate	14.97%	13.18%	-11.98%
Adoption Return Rate	1.79%	2.68%	50.00%
Others			
Live Release Rate	85.11%	81.07%	-4.75%
Euthanasia Rate	11.70%	15.98%	36.53%
Adoption Return Rate	0.00%	1.74%	173.91%



Young (<= 5 mo)			
Live Release Rate	0.00%	81.82%	8,181.82%
Euthanasia Rate	0.00%	18.18%	1,818.18%
Adoption Return Rate	0.00%	0.00%	0.00%
Adult (>= 6 mo)			
Live Release Rate	85.11%	80.88%	-4.96%
Euthanasia Rate	11.70%	15.44%	31.95%
Adoption Return Rate	0.00%	2.27%	227.27%