

Intake Totals

	04/01/18 to 04/30/18	04/01/19 to 04/30/19	Percent Change
All Jurisdictions	2,284	2,406	5.34%
Dogs	1,346	1,443	7.21%
Picked up by Animal Control	734	795	8.31%
Stray Animals	507	556	9.66%
Owner Surrenders	67	45	-32.84%
Confiscations	160	194	21.25%
Dropped off at The Animal Foundation	612	648	5.88%
Stray Animals	450	442	-1.78%
Owner Surrenders	128	137	7.03%
Adoption Returns	33	55	66.67%
Born at TAF	1	14	1,300.00%
Cats	690	776	12.46%
Picked up by Animal Control	313	363	15.97%
Stray Animals	245	266	8.57%
Owner Surrenders	16	15	-6.25%
Confiscations	52	82	57.69%
Dropped off at The Animal Foundation	377	413	9.55%
Stray Animals	321	333	3.74%
Owner Surrenders	46	68	47.83%
Adoption Returns	7	7	0.00%
Born at TAF	3	5	66.67%
Others	248	187	-24.60%
Picked up by Animal Control	166	113	-31.93%
Stray Animals	72	94	30.56%
Owner Surrenders	33	1	-96.97%
Confiscations	61	18	-70.49%
Dropped off at The Animal Foundation	82	74	-9.76%
Stray Animals	77	45	-41.56%
Owner Surrenders	4	15	275.00%
Adoption Returns	1	1	0.00%
Born at TAF	0	13	1,300.00%



Outcome Totals

	04/01/18 to 04/30/18	04/01/19 to 04/30/19	Percent Change
I Jurisdictions	2,193	2,301	4.92%
Dogs	1,384	1,481	7.01%
Adoption	601	668	11.15%
Died	5	9	80.00%
Euthanasia	113	163	44.25%
Missing/Escaped	12	0	-100.00%
Returned to Owner	388	457	17.78%
Transfer	265	184	-30.57%
Cats	584	634	8.56%
Adoption	173	172	-0.58%
Died	14	24	71.43%
Euthanasia	169	75	-55.62%
Missing/Escaped	2	0	-100.00%
Returned to Owner	29	29	0.00%
RTF	10	40	300.00%
SNR	57	113	98.25%
Transfer	130	181	39.23%
Others	225	186	-17.33%)
Adoption	71	83	16.90%
Died	5	18	260.00%
Euthanasia	67	64	-4.48%
Missing/Escaped	1	1	0.00%
Returned to Owner	10	5	-50.00%
RTF	1	0	-100.00%
Transfer	70	15	-78.57%



Foster Statistics

	04/01/18 to 04/30/18	04/01/19 to 04/30/19	Percent Change
risdictions			
Total			
Animals Sent to Foster	232	374	61.21%
Animal Returned from Foster	191	326	70.68%
Foster Parents	81	198	144.44%
Avg. Time in Foster	41	24	-41.16%
Dogs			
Animals Sent to Foster	46	162	252.17%
Animal Returned from Foster	92	213	131.52%
Foster Parents	27	134	396.30%
Avg. Time in Foster	36	22	-38.99%
Cats			
Animals Sent to Foster	155	198	27.74%
Animal Returned from Foster	61	98	60.66%
Foster Parents	46	62	34.78%
Avg. Time in Foster	36	31	-14.42%
Others			
Animals Sent to Foster	31	14	-54.84%
Animal Returned from Foster	38	15	-60.53%
Foster Parents	9	5	-44.44%
Avg. Time in Foster	64	19	-70.33%



Shelter Surgery Totals

Surgery rotars	4/1/2018 to 4/30/2018	4/1/2019 to 4/30/2019	Percent Change
urisdictions	1,218	1,440	18.23%
Dogs	686	675	-1.60%
Spay/Neuter	668	662	-0.90%
Adoption	394	367	-6.85%
Transfer to Partner	110	58	-47.27%
Returned to Owner	132	156	18.18%
Foster	15	81	440.00%
Other Outcomes	17	0	-100.00%
Other Surgery	18	13	-27.78%
Adoption	8	2	-75.00%
Transfer to Partner	5	1	-80.00%
Returned to Owner	2	5	150.00%
Foster	3	4	33.33%
Other Outcomes	0	1	100.00%
Cats	505	730	44.55%
Spay/Neuter	286	405	41.61%
Adoption	101	98	-2.97%
Transfer to Partner	20	17	-15.00%
Returned to Owner	0	5	500.00%
SNR	55	114	107.27%
TNR	106	163	53.77%
Foster	1	7	600.00%
Other Outcomes	3	1	-66.67%
Other Surgery	219	325	48.40%
Adoption	23	2	-91.30%
Transfer to Partner	9	1	-88.89%
Returned to Owner	2	3	50.00%
SNR	56	115	105.36%
TNR	112	172	53.57%
RTF	8	31	287.50%
Foster	1	1	0.00%
Other Outcomes	8	0	-100.00%
Others	27	35	29.63%
Spay/Neuter	27	35	29.63%
Adoption	23	18	-21.74%
Transfer to Partner	3	16	433.33%
Foster	0	1	100.00%
Other Outcomes	1	0	-100.00%



Public Services

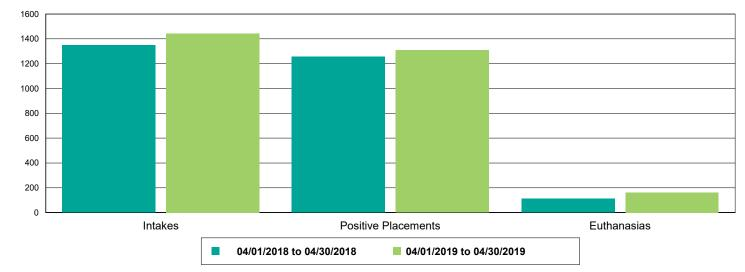
	04/01/18 to 04/30/18	04/01/19 to 04/30/19	Percent Change	
Dogs	1,712	1,743	1.81%	
Owner Requested Euthanasia	150	176	17.33%	
Public S/N Clinic - Microchips Implanted	93	89	-4.30%	
Public S/N Clinic - Surgeries	190	218	14.74%	
Public S/N Clinic - Animals Vaccinated	123	163	32.52%	
Bordetella	115	154	33.91%	
DAPPv	117	161	37.61%	
Deworming	8	2	-75.00%	
Rabies	98	135	37.76%	
Vaccine Clinic - Microchips Implanted	115	131	13.91%	
Vaccine Clinic - Animals Vaccinated	1,369	1,348	-1.53%	
Bordetella	959	752	-21.58%	
DAPPv	1,188	1,299	9.34%	
Deworming	618	704	13.92%	
K9 H3N2	308	68	-77.92%	
Rabies	671	692	3.13%	
Cats	224	239	6.70%	
Owner Requested Euthanasia	46	49	6.52%	
Public S/N Clinic - Feline Testing - Cats Tested	2	1	-50.00%	
Public S/N Clinic - Microchips Implanted	14	31	121.43%	
Public S/N Clinic - Surgeries	56	73	30.36%	
Public S/N Clinic - Animals Vaccinated	53	62	16.98%	
Deworming	11	0	-100.00%	
FeLV	12	28	133.33%	
FRCPC	53	62	16.98%	
Rabies	46	60	30.43%	
Vaccine Clinic - Microchips Implanted	24	21	-12.50%	
Vaccine Clinic - Animals Vaccinated	121	111	-8.26%	
Deworming	39	56	43.59%	
FeLV	45	50	11.11%	
FRCPC	101	100	-0.99%	
Rabies	83	70	-15.66%	
Others	4	3	-25.00%	
Owner Requested Euthanasia	4	3	-25.00%	



Current Inventory as of 09/17/2019 14:51

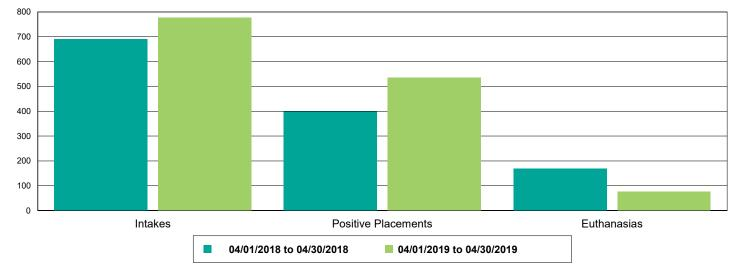
I Jurisdictions	1,247
Cats	585
BUNGALOWS	<u>19</u>
EAC	7
FOSTER	356
LIED	198
OFFSITE	5
Dogs	497
BUNGALOWS	140
EAC	22
FOSTER	120
LIED	181
OFFSITE	16
WVC	18
Others	165
BUNGALOWS	9
FOSTER	15
LIED	132
OFFSITE	8
TENT	1



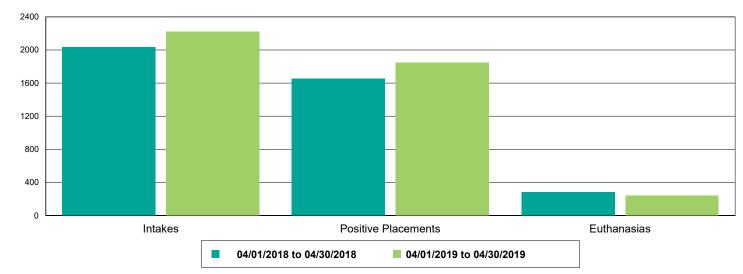


Dog Intakes, Positive Placements, and Euthanasias

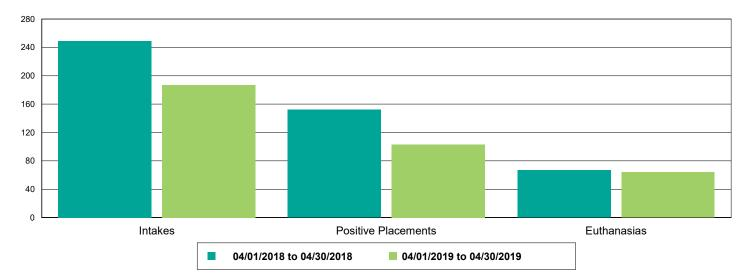
Cat Intakes, Positive Placements, and Euthanasias



Dogs And Cats Intakes, Positive Placements, and Euthanasias







Other Intakes, Positive Placements, and Euthanasias



Live Release, Euthanasia, and Adoption Return Rates

risdictions			
Total			
Live Release Rate	83.07%	85.85%	3.36%
Euthanasia Rate	15.16%	12.22%	-19.36%
Adoption Return Rate	5.00%	7.08%	41.56%
Dogs and Cats			
Live Release Rate	83.95%	87.19%	3.86%
Euthanasia Rate	14.32%	11.25%	-21.47%
Adoption Return Rate	5.17%	7.37%	42.65%
Young (<= 5 mo)			
Live Release Rate	69.80%	90.45%	29.59%
Euthanasia Rate	22.04%	4.21%	-80.88%
Adoption Return Rate	0.00%	2.74%	273.97%
Adult (>= 6 mo)	0.0070	2.11/0	210.0170
Live Release Rate	85.96%	86.53%	0.66%
Euthanasia Rate	13.23%	12.67%	-4.19%
Adoption Return Rate	5.93%	8.35%	40.62%
Dogs			
Live Release Rate	90.54%	88.39%	-2.38%
Euthanasia Rate	8.16%	11.01%	34.90%
Adoption Return Rate	5.49%	8.23%	49.95%
Young (<= 5 mo)			
Live Release Rate	84.54%	95.77%	13.29%
Euthanasia Rate	6.19%	2.82%	-54.46%
Adoption Return Rate	0.00%	2.20%	219.78%
Adult (>= 6 mo)			
Live Release Rate	90.99%	87.60%	-3.73%
Euthanasia Rate	8.31%	11.87%	42.94%
Adoption Return Rate	6.12%	9.19%	50.03%
Cats			
Live Release Rate	68.32%	84.41%	23.55%
Euthanasia Rate	28.94%	11.81%	-59.19%
Adoption Return Rate	4.05%	4.05%	0.00%
Young (<= 5 mo)			
Live Release Rate	60.14%	86.92%	44.53%
Euthanasia Rate	32.43%	5.14%	-84.15%
Adoption Return Rate	0.00%	3.64%	363.64%
Adult (>= 6 mo)			
Live Release Rate	71.10%	83.14%	16.93%
Euthanasia Rate	27.75%	15.20%	-45.22%
Adoption Return Rate	5.19%	4.24%	-18.28%
Others			
Live Release Rate	67.56%	55.38%	-18.03%
Euthanasia Rate	29.78%	34.41%	15.55%
Adoption Return Rate	1.41%	1.20%	-14.46%



Young (<= 5 mo)			
Live Release Rate	68.42%	33.33%	-51.28%
Euthanasia Rate	31.58%	29.63%	-6.17%
Adoption Return Rate	7.69%	0.00%	-100.00%
Adult (>= 6 mo)			
Live Release Rate	67.38%	59.12%	-12.26%
Euthanasia Rate	29.41%	35.22%	19.75%
Adoption Return Rate	0.00%	1.25%	125.00%