

Intake Totals

	02/01/18 to 02/28/18	02/01/19 to 02/28/19	Percent Change
risdictions	1,740	1,653	-5.00%
Dogs	1,245	1,213	-2.57%
Picked up by Animal Control	678	650	-4.13%
Stray Animals	453	434	-4.19%
Owner Surrenders	70	65	-7.14%
Confiscations	155	151	-2.58%
Dropped off at The Animal Foundation	567	563	-0.71%
Stray Animals	418	411	-1.67%
Owner Surrenders	107	114	6.54%
Adoption Returns	42	38	-9.52%
Cats	392	378	-3.57%
Picked up by Animal Control	133	145	9.02%
Stray Animals	81	89	9.88%
Owner Surrenders	24	16	-33.33%
Confiscations	28	40	42.86%
Dropped off at The Animal Foundation	259	233	-10.04%
Stray Animals	192	176	-8.33%
Owner Surrenders	52	44	-15.38%
Adoption Returns	6	5	-16.67%
Born at TAF	9	8	-11.11%
Others	103	62	-39.81%
Picked up by Animal Control	70	35	-50.00%
Stray Animals	48	26	-45.83%
Owner Surrenders	4	0	-100.00%
Confiscations	18	9	-50.00%
Dropped off at The Animal Foundation	33	27	-18.18%
Stray Animals	26	26	0.00%
Owner Surrenders	6	0	-100.00%
Adoption Returns	1	1	0.00%



Outcome Totals

	02/01/18 to 02/28/18	02/01/19 to 02/28/19	Percent Change
Jurisdictions	2,167	1,667	-23.07%
Dogs	1,264	1,187	-6.09%
Adoption	508	548	7.87%
Died	2	2	0.00%
Euthanasia	122	105	-13.93%
Missing/Escaped	1	0	-100.00%
Returned to Owner	345	334	-3.19%
Transfer	286	198	-30.77%
Cats	396	385	-2.78%
Adoption	136	176	29.41%
Died	5	8	60.00%
Euthanasia	85	48	-43.53%
Returned to Owner	17	16	-5.88%
RTF	22	14	-36.36%
SNR	77	77	0.00%
Transfer	54	46	-14.81%
Others	507	95	-81.26%
Adoption	77	69	-10.39%
Died	7	2	-71.43%
Euthanasia	301	11	-96.35%
Returned to Owner	18	6	-66.67%
Transfer	104	7	-93.27%



Foster Statistics

	02/01/18 to 02/28/18	02/01/19 to 02/28/19	Percent Change
risdictions			
Total			
Animals Sent to Foster	63	199	215.87%
Animal Returned from Foster	71	167	135.21%
Foster Parents	34	143	320.59%
Avg. Time in Foster	53	24	-55.38%
Dogs			
Animals Sent to Foster	27	127	370.37%
Animal Returned from Foster	45	118	162.22%
Foster Parents	21	106	404.76%
Avg. Time in Foster	44	18	-59.62%
Cats			
Animals Sent to Foster	25	68	172.00%
Animal Returned from Foster	20	48	140.00%
Foster Parents	10	33	230.00%
Avg. Time in Foster	83	37	-55.70%
Others			
Animals Sent to Foster	11	4	-63.64%
Animal Returned from Foster	6	1	-83.33%
Foster Parents	5	4	-20.00%
Avg. Time in Foster	24	110	359.58%



Shelter Surgery Totals

	2/1/2018 to 2/28/2018	2/1/2019 to 2/28/2019	Percent Change	
All Jurisdictions	1,466	1,093	-25.44%	
Dogs	593	618	4.22%	
Spay/Neuter	577	610	5.72%	
Adoption	298	353	18.46%	
Transfer to Partner	139	82	-41.01%	
Returned to Owner	132	125	-5.30%	
Foster	7	49	600.00%	
Other Outcomes	1	1	0.00%	
Other Surgery	16	8	-50.00%	
Adoption	1	2	100.00%	
Transfer to Partner	1	2	100.00%	
Returned to Owner	14	3	-78.57%	
Other Outcomes	0	1	100.00%	
Cats	860	465	-45.93%	
Spay/Neuter	454	265	-41.63%	
Adoption	79	80	1.27%	
Transfer to Partner	14	7	-50.00%	
Returned to Owner	4	4	0.00%	
SNR	74	78	5.41%	
TNR	276	79	-71.38%	
Foster	3	13	333.33%	
Other Outcomes	4	4	0.00%	
Other Surgery	406	200	-50.74%	
Adoption	19	13	-31.58%	
Transfer to Partner	3	2	-33.33%	
Returned to Owner	1	2	100.00%	
SNR	74	78	5.41%	
TNR	288	87	-69.79%	
RTF	16	9	-43.75%	
Foster	2	2	0.00%	
Other Outcomes	3	7	133.33%	
Others	13	10	-23.08%	
Spay/Neuter	12	10	-16.67%	
Adoption	11	9	-18.18%	
Foster	1	0	-100.00%	
Other Outcomes	0	1	100.00%	
Other Surgery	1	0	-100.00%	
Adoption	1	0	-100.00%	



Public Services

02/01/18 to 02/28/18	02/01/19 to 02/28/19	Percent Change	
1,573	1,448	-7.95%	
114	160	40.35%	
98	64	-34.69%	
233	185	-20.60%	
147	108	-26.53%	
141	94	-33.33%	
141	98	-30.50%	
16	16	0.00%	
118	91	-22.88%	
130	111	-14.62%	
1,223	1,106	-9.57%	
982	620	-36.86%	
1,193	1,052	-11.82%	
692	601	-13.15%	
0	69	6,900.00%	
595	558	-6.22%	
215	232	7.91%	
44	44	0.00%	
1	1	0.00%	
39	32	-17.95%	
85	83	-2.35%	
75	70	-6.67%	
28	8	-71.43%	
20	27	35.00%	
75	66	-12.00%	
70	63	-10.00%	
16	7	-56.25%	
16 79	7 105	-56.25% 32.91%	
79	105	32.91%	
79 23	105 36	32.91% 56.52%	
79 23 14	105 36 34	32.91% 56.52% 142.86%	
79 23 14 68	105 36 34 81	32.91% 56.52% 142.86% 19.12%	
79 23 14 68 0	105 36 34 81 1	32.91% 56.52% 142.86% 19.12% 100.00%	
	1,573 114 98 233 147 141 141 16 118 130 1,223 982 1,193 692 0 595 215 44 1 39 85 75 28 20 75	1,573 1,448 114 160 98 64 233 185 147 108 141 94 141 98 16 16 118 91 130 111 1,223 1,106 982 620 1,193 1,052 692 601 0 69 595 558 215 232 44 44 1 1 39 32 85 83 75 70 28 8 20 27 75 66	1,573 1,448 -7.95% 114 160 40.35% 98 64 -34.69% 233 185 -20.60% 147 108 -26.53% 141 94 -33.33% 141 98 -30.50% 16 16 0.00% 118 91 -22.88% 130 111 -14.62% 1,223 1,106 -9.57% 982 620 -36.86% 1,193 1,052 -11.82% 692 601 -13.15% 0 69 6,900.00% 595 558 -6.22% 215 232 7.91% 44 44 0.00% 1 1 0.00% 39 32 -17.95% 85 83 -2.35% 75 70 -6.67% 28 8 -71.43% 20 27 35.00%

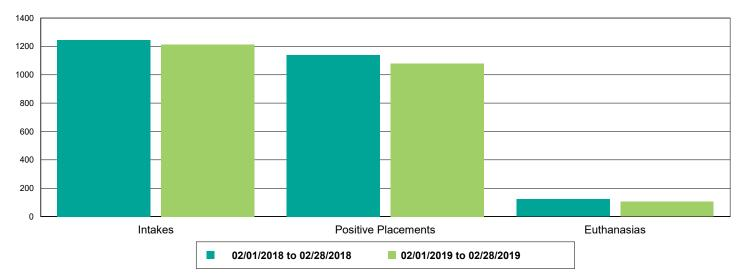


Current Inventory as of 09/17/2019 14:49

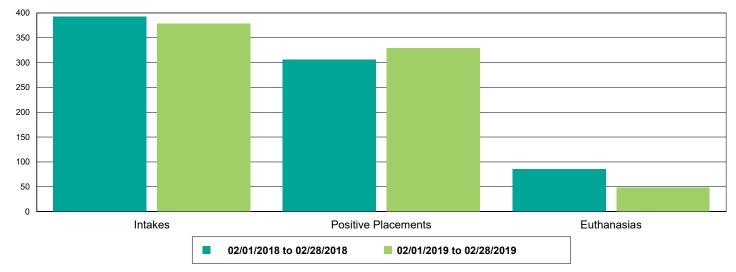
risdictions	1,246
Cats	585
BUNGALOWS	19
EAC	7
FOSTER	353
LIED	201
OFFSITE	5
Dogs	497
BUNGALOWS	140
EAC	22
FOSTER	120
LIED	181
OFFSITE	<u>16</u>
WVC	18
Others	164
BUNGALOWS	9
FOSTER	<u> 15</u>
LIED	<u>131</u>
OFFSITE	8
TENT	<u> </u>



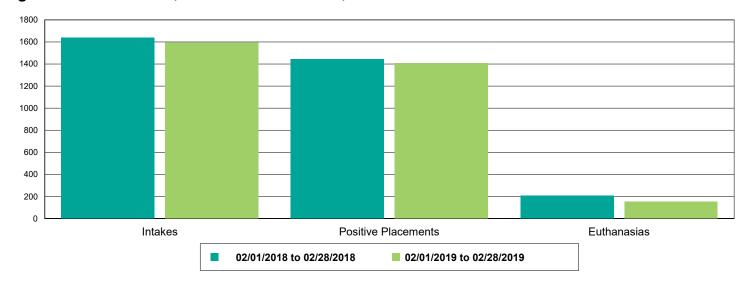
Dog Intakes, Positive Placements, and Euthanasias



Cat Intakes, Positive Placements, and Euthanasias

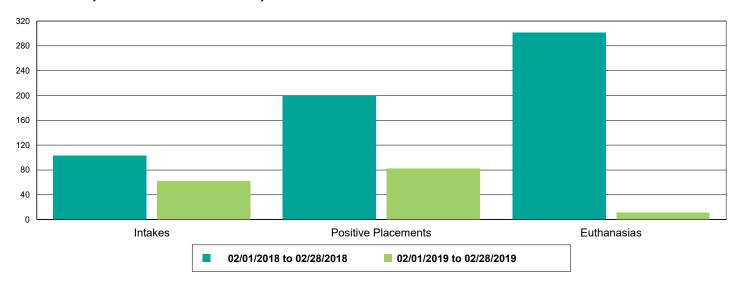


Dogs And Cats Intakes, Positive Placements, and Euthanasias





Other Intakes, Positive Placements, and Euthanasias





Live Release, Euthanasia, and Adoption Return Rates

	02/01/18 to 02/28/18	02/01/19 to 02/28/19	Percent Change
urisdictions			
Total			
Live Release Rate	80.72%	89.53%	10.92%
Euthanasia Rate	18.68%	9.79%	-47.62%
Adoption Return Rate	7.11%	5.74%	-19.30%
Dogs and Cats			
Live Release Rate	87.05%	89.63%	2.97%
Euthanasia Rate	12.47%	9.73%	-21.95%
Adoption Return Rate	7.45%	5.94%	-20.32%
Young (<= 5 mo)			
Live Release Rate	88.71%	95.49%	7.64%
Euthanasia Rate	10.48%	2.26%	-78.48%
Adoption Return Rate	1.14%	1.05%	-7.37%
Adult (>= 6 mo)			
Live Release Rate	86.91%	89.09%	2.50%
Euthanasia Rate	12.63%	10.42%	-17.47%
Adoption Return Rate	8.45%	6.68%	-21.01%
Dogs			
Live Release Rate	90.11%	90.99%	0.97%
Euthanasia Rate	9.65%	8.85%	-8.35%
Adoption Return Rate	8.27%	6.93%	-16.13%
Young (<= 5 mo)			
Live Release Rate	97.65%	100.00%	2.41%
Euthanasia Rate	2.35%	0.00%	-100.00%
Adoption Return Rate	0.00%	1.89%	188.68%
Adult (>= 6 mo)			
Live Release Rate	89.57%	90.42%	0.95%
Euthanasia Rate	10.18%	9.40%	-7.64%
Adoption Return Rate	9.46%	7.47%	-20.98%
Cats			
Live Release Rate	77.27%	85.45%	10.59%
Euthanasia Rate	21.46%	12.47%	-41.92%
Adoption Return Rate	4.41%	2.84%	-35.61%
Young (<= 5 mo)			
Live Release Rate	69.23%	90.48%	30.69%
Euthanasia Rate	28.21%	4.76%	-83.12%
Adoption Return Rate	4.17%	0.00%	-100.00%
Adult (>= 6 mo)			
Live Release Rate	78.15%	84.47%	8.09%
Euthanasia Rate	20.73%	13.98%	-32.58%
Adoption Return Rate	4.46%	3.73%	-16.42%
Others			
Live Release Rate	39.25%	86.32%	119.91%
Euthanasia Rate	59.37%	11.58%	-80.50%
Adoption Return Rate	1.30%	1.45%	11.59%



Young (<= 5 mo)			
Live Release Rate	72.73%	88.89%	22.22%
Euthanasia Rate	18.18%	0.00%	-100.00%
Adoption Return Rate	0.00%	14.29%	1,428.57%
Adult (>= 6 mo)			
Live Release Rate	38.51%	86.05%	123.45%
Euthanasia Rate	60.28%	12.79%	-78.78%
Adoption Return Rate	1.39%	0.00%	-100.00%