

Intake Totals

	03/01/18 to 03/31/18	03/01/19 to 03/31/19	Percent Change
risdictions	2,019	2,224	10.15%
Dogs	1,352	1,526	12.87%
Picked up by Animal Control	727	813	11.83%
Stray Animals	500	511	2.20%
Owner Surrenders	43	61	41.86%
Confiscations	184	241	30.98%
Dropped off at The Animal Foundation	625	713	14.08%
Stray Animals	458	491	7.21%
Owner Surrenders	134	160	19.40%
Adoption Returns	33	58	75.76%
Born at TAF	0	4	400.00%
Cats	557	561	0.72%
Picked up by Animal Control	253	264	4.35%
Stray Animals	166	169	1.81%
Owner Surrenders	10	21	110.00%
Confiscations	77	74	-3.90%
Dropped off at The Animal Foundation	304	297	-2.30%
Stray Animals	221	213	-3.62%
Owner Surrenders	79	67	-15.19%
Adoption Returns	3	10	233.33%
Born at TAF	1	7	600.00%
Others	110	137	24.55%
Picked up by Animal Control	69	80	15.94%
Stray Animals	51	61	19.61%
Owner Surrenders	10	1	-90.00%
Confiscations	8	18	125.00%
Dropped off at The Animal Foundation	41	57	39.02%
Stray Animals	38	44	15.79%
Owner Surrenders	2	5	150.00%
Adoption Returns	1	1	0.00%
Born at TAF	0	7	700.00%



Outcome Totals

	03/01/18 to 03/31/18	03/01/19 to 03/31/19	Percent Change
Jurisdictions	1,996	2,108	5.61%
Dogs	1,324	1,462	10.42%
Adoption	504	662	31.35%
Died	7	5	-28.57%
Euthanasia	118	143	21.19%
Missing/Escaped	3	1	-66.67%
Returned to Owner	408	435	6.62%
Transfer	284	216	-23.94%
Cats	509	513	0.79%
Adoption	213	194	-8.92%
Died	12	2	-83.33%
Euthanasia	114	83	-27.19%
Returned to Owner	32	45	40.63%
RTF	13	22	69.23%
SNR	70	64	-8.57%
Transfer	55	103	87.27%
Others	163	133	-18.40%
Adoption	56	71	26.79%
Died	3	4	33.33%
Euthanasia	95	33	-65.26%
Returned to Owner	5	6	20.00%
Transfer	4	19	375.00%



Foster Statistics

	03/01/18 to 03/31/18	03/01/19 to 03/31/19	Percent Change
risdictions			
Total			
Animals Sent to Foster	139	284	104.32%
Animal Returned from Foster	83	211	154.22%
Foster Parents	73	193	164.38%
Avg. Time in Foster	38	22	-42.13%
Dogs			
Animals Sent to Foster	64	182	184.38%
Animal Returned from Foster	37	129	248.65%
Foster Parents	48	152	216.67%
Avg. Time in Foster	35	15	-57.40%
Cats			
Animals Sent to Foster	62	95	53.23%
Animal Returned from Foster	40	74	85.00%
Foster Parents	22	36	63.64%
Avg. Time in Foster	44	30	-30.76%
Others			
Animals Sent to Foster	13	7	-46.15%
Animal Returned from Foster	6	8	33.33%
Foster Parents	6	7	16.67%
Avg. Time in Foster	18	60	224.72%



Shelter Surgery Totals

	3/1/2018 to 3/31/2018	3/1/2019 to 3/31/2019	Percent Change	
II Jurisdictions	1,471	1,241	-15.64%	
Dogs	655	695	6.11%	
Spay/Neuter	639	681	6.57%	
Adoption	319	362	13.48%	
Transfer to Partner	139	76	-45.32%	
Returned to Owner	135	135	0.00%	
Foster	42	106	152.38%	
Other Outcomes	4	2	-50.00%	
Other Surgery	16	14	-12.50%	
Adoption	7	4	-42.86%	
Transfer to Partner	1	2	100.00%	
Returned to Owner	6	3	-50.00%	
Foster	1	3	200.00%	
Other Outcomes	1	2	100.00%	
Cats	803	522	-34.99%	
Spay/Neuter	455	298	-34.51%	
Adoption	123	96	-21.95%	
Transfer to Partner	20	11	-45.00%	
Returned to Owner	9	5	-44.44%	
SNR	71	63	-11.27%	
TNR	229	116	-49.34%	
Foster	0	6	600.00%	
Other Outcomes	3	1	-66.67%	
Other Surgery	348	224	-35.63%	
Adoption	15	7	-53.33%	
Transfer to Partner	8	7	-12.50%	
Returned to Owner	5	2	-60.00%	
SNR	73	65	-10.96%	
TNR	239	126	-47.28%	
RTF	4	16	300.00%	
Other Outcomes	4	1	-75.00%	
Others	13	24	84.62%	
Spay/Neuter	12	24	100.00%	
Adoption	12	19	58.33%	
Transfer to Partner	0	2	200.00%	
Returned to Owner	0	3	300.00%	
Other Surgery	1	0	-100.00%	
Adoption	1	0	-100.00%	
				



Public Services

	03/01/18 to 03/31/18	03/01/19 to 03/31/19	Percent Change	
Dogs	2,007	1,816	-9.52%	
Owner Requested Euthanasia	188	183	-2.66%	
Public S/N Clinic - Microchips Implanted	84	60	-28.57%	
Public S/N Clinic - Surgeries	219	183	-16.44%	
Public S/N Clinic - Animals Vaccinated	134	106	-20.90%	
Bordetella	122	94	-22.95%	
DAPPv	123	102	-17.07%	
Deworming	29	5	-82.76%	
Rabies	107	80	-25.23%	
Vaccine Clinic - Microchips Implanted	141	155	9.93%	
Vaccine Clinic - Animals Vaccinated	1,605	1,445	-9.97%	
Bordetella	1,177	915	-22.26%	
DAPPv	1,453	1,443	-0.69%	
Deworming	719	765	6.40%	
K9 H3N2	385	75	-80.52%	
Rabies	824	766	-7.04%	
Cats	265	245	-7.55%	
Owner Requested Euthanasia	54	33	-38.89%	
Public S/N Clinic - Feline Testing - Cats Tested	1	3	200.00%	
Public S/N Clinic - Microchips Implanted	48	42	-12.50%	
Public S/N Clinic - Surgeries	108	100	-7.41%	
Public S/N Clinic - Animals Vaccinated	92	84	-8.70%	
Deworming	21	6	-71.43%	
FeLV	20	35	75.00%	
FRCPC	92	83	-9.78%	
Rabies	87	72	-17.24%	
Vaccine Clinic - Microchips Implanted	14	19	35.71%	
Vaccine Clinic - Animals Vaccinated	106	117	10.38%	
Deworming	24	47	95.83%	
FeLV	36	55	52.78%	
FRCPC	89	106	19.10%	
Rabies	72	77	6.94%	
Others	13	25	92.31%	
Owner Requested Euthanasia	13	4	-69.23%	
Public S/N Clinic - Surgeries	1	20	1,900.00%	

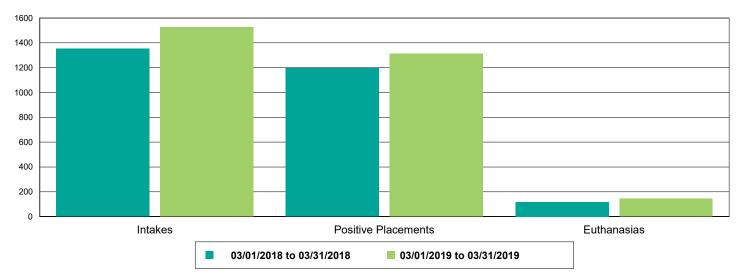


Current Inventory as of 09/17/2019 14:51

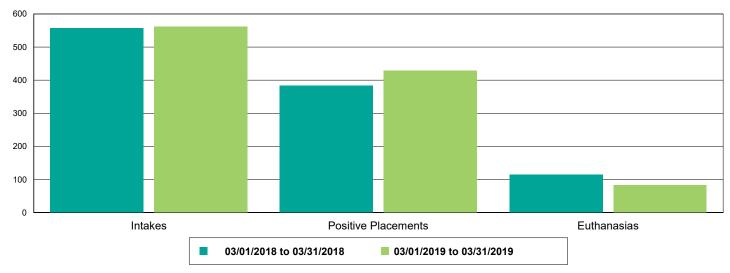
II Jurisdictions	1,247
Cats	585
BUNGALOWS	19
EAC	7
FOSTER	356
LIED	198
OFFSITE	<u>5</u>
Dogs	497
BUNGALOWS	140
EAC	22
FOSTER	120
LIED	181
OFFSITE	<u>16</u>
WVC	18
Others	165
BUNGALOWS	9
FOSTER	15
LIED	132
OFFSITE	8
TENT	<u>1</u>



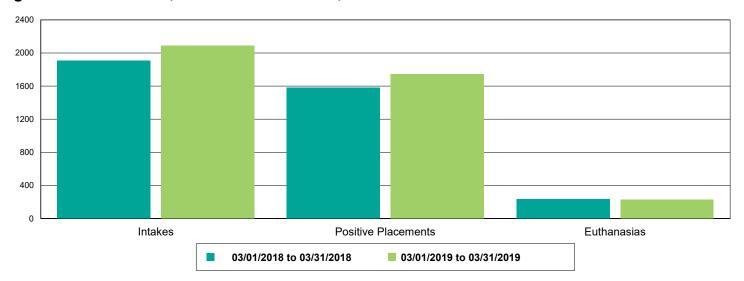
Dog Intakes, Positive Placements, and Euthanasias



Cat Intakes, Positive Placements, and Euthanasias

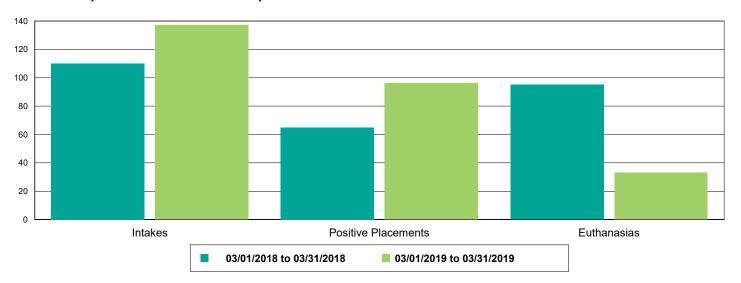


Dogs And Cats Intakes, Positive Placements, and Euthanasias





Other Intakes, Positive Placements, and Euthanasias





Live Release, Euthanasia, and Adoption Return Rates

	03/01/18 to 03/31/18	03/01/19 to 03/31/19	Percent Change
risdictions			
Total			
Live Release Rate	84.17%	87.63%	4.11%
Euthanasia Rate	14.60%	11.88%	-18.64%
Adoption Return Rate	4.90%	7.68%	56.83%
Dogs and Cats			
Live Release Rate	86.14%	88.15%	2.33%
Euthanasia Rate	12.66%	11.44%	-9.59%
Adoption Return Rate	5.02%	7.94%	58.22%
Young (<= 5 mo)			
Live Release Rate	81.88%	92.90%	13.46%
Euthanasia Rate	11.25%	5.46%	-51.43%
Adoption Return Rate	0.00%	1.41%	140.85%
Adult (>= 6 mo)			
Live Release Rate	86.55%	87.67%	1.29%
Euthanasia Rate	12.79%	12.05%	-5.77%
Adoption Return Rate	5.81%	8.54%	46.99%
Dogs			
Live Release Rate	90.33%	89.81%	-0.58%
Euthanasia Rate	8.91%	9.78%	9.75%
Adoption Return Rate	6.55%	8.76%	33.81%
Young (<= 5 mo)			
Live Release Rate	100.00%	95.06%	-4.94%
Euthanasia Rate	0.00%	1.23%	123.46%
Adoption Return Rate	0.00%	0.00%	0.00%
Adult (>= 6 mo)			
Live Release Rate	89.86%	89.50%	-0.40%
Euthanasia Rate	9.35%	10.28%	9.97%
Adoption Return Rate	7.05%	9.29%	31.82%
Cats			
Live Release Rate	75.25%	83.43%	10.88%
Euthanasia Rate	22.40%	16.18%	-27.76%
Adoption Return Rate	1.41%	5.15%	265.98%
Young (<= 5 mo)			
Live Release Rate	70.41%	91.18%	29.50%
Euthanasia Rate	18.37%	8.82%	-51.96%
Adoption Return Rate	0.00%	3.03%	303.03%
Adult (>= 6 mo)			
Live Release Rate	76.40%	81.51%	6.69%
Euthanasia Rate	23.36%	18.00%	-22.92%
Adoption Return Rate	1.97%	5.59%	183.23%
Others			
Live Release Rate	39.88%	72.18%	81.01%
Euthanasia Rate	58.28%	24.81%	-57.43%
Adoption Return Rate	1.79%	1.41%	-21.13%



Young (<= 5 mo)			
Live Release Rate	15.38%	100.00%	550.00%
Euthanasia Rate	80.77%	0.00%	-100.00%
Adoption Return Rate	0.00%	0.00%	0.00%
Adult (>= 6 mo)			
Live Release Rate	44.53%	71.09%	59.67%
Euthanasia Rate	54.01%	25.78%	-52.27%
Adoption Return Rate	1.92%	1.45%	-24.64%