

Intake Totals

			Percent Change
All Jurisdictions	2,019	2,233	10.60%
Dogs	1,352	1,528	13.02%
Picked up by Animal Control	727	814	11.97%
Stray Animals	500	512	2.40%
Owner Surrenders	43	61	41.86%
Confiscations	184	241	30.98%
Dropped off at The Animal Foundation	625	714	14.24%
Stray Animals	458	492	7.42%
Owner Surrenders	134	160	<u> 19.40%</u>
Adoption Returns	33	58	75.76%
Born at TAF	0	4	400.00%
Cats	557	567	1.80%
Picked up by Animal Control	253	265	4.74%
Stray Animals	166	169	1.81%
Owner Surrenders	10	21	110.00%
Confiscations	77	75	-2.60%
Dropped off at The Animal Foundation	304	302	-0.66%
Stray Animals	221	214	-3.17%
Owner Surrenders	79	67	<u>-15.19%</u>
Adoption Returns	3	10	233.33%
Born at TAF	1	11	1,000.00%
Others	110	138	25.45%
Picked up by Animal Control	69	81	17.39%
Stray Animals	51	62	21.57%
Owner Surrenders	10	1	-90.00%
Confiscations	8	18	125.00%
Dropped off at The Animal Foundation	41	57	39.02%
Stray Animals	38	44	15.79%
Owner Surrenders	2	5	150.00%
Adoption Returns	1	1	0.00%
Born at TAF	0	7	700.00%



Outcome Totals

	03/01/18 to 03/31/18	03/01/19 to 03/31/19	Percent Change
lurisdictions	1,996	2,106	5.51%
Dogs	1,324	1,460	10.27%
Adoption	504	661	31.15%
Died	7	5	-28.57%
Euthanasia	118	142	20.34%
Missing/Escaped	3	1	-66.67%
Returned to Owner	408	435	6.62%
Transfer	284	216	-23.94%
Cats	509	513	0.79%
Adoption	213	194	-8.92%
Died	12	2	-83.33%
Euthanasia	114	83	-27.19%
Returned to Owner	32	45	40.63%
RTF	13	22	69.23%
SNR	70	64	-8.57%
Transfer	55	103	87.27%
Others	163	133	-18.40%
Adoption	56	71	26.79%
Died	3	4	33.33%
Euthanasia	95	33	-65.26%
Returned to Owner	5	6	20.00%
Transfer	4	19	375.00%



Foster Statistics

	03/01/18 to 03/31/18	03/01/19 to 03/31/19	Percent Change
risdictions			
Total			
Animals Sent to Foster	139	284	104.32%
Animal Returned from Foster	83	202	143.37%
Foster Parents	73	193	164.38%
Avg. Time in Foster	38	22	-43.02%
Dogs			
Animals Sent to Foster	64	182	184.38%
Animal Returned from Foster	37	125	237.84%
Foster Parents	48	152	216.67%
Avg. Time in Foster	35	15	-57.74%
Cats			
Animals Sent to Foster	62	95	53.23%
Animal Returned from Foster	40	70	75.00%
Foster Parents	22	36	63.64%
Avg. Time in Foster	44	29	-32.84%
Others			
Animals Sent to Foster	13	7	-46.15%
Animal Returned from Foster	6	7	16.67%
Foster Parents	6	7	16.67%
Avg. Time in Foster	18	67	264.94%



Shelter Surgery Totals

	03/01/18 to 03/31/18	03/01/19 to 03/31/19	Percent Change
risdictions	1,142	1,163	1.84%
Dogs	656	820	25.00%
Spay/Neuter	635	808	27.24%
Adoption	319	359	12.54%
Transfer to Partner	139	76	-45.32%
Returned to Owner	134	262	95.52%
Other Outcomes	43	111	158.14%
Other Surgery	21	12	-42.86%
Adoption	15	7	-53.33%
Transfer to Partner	1	0	-100.00%
Returned to Owner	2	0	-100.00%
Other Outcomes	3	5	66.67%
Cats	473	322	-31.92%
Spay/Neuter	455	318	-30.11%
Adoption	123	94	-23.58%
Transfer to Partner	20	8	-60.00%
Returned to Owner	9	27	200.00%
SNR	71	63	-11.27%
TNR	229	117	-48.91%
Other Outcomes	3	9	200.00%
Other Surgery	18	4	-77.78%
Adoption	7	0	-100.00%
Transfer to Partner	1	1	0.00%
SNR	2	2	0.00%
TNR	8	1	-87.50%
Others	13	21	61.54%
Spay/Neuter	12	21	75.00%
Adoption	12	17	41.67%
Transfer to Partner	0	1	100.00%
Other Outcomes	0	3	300.00%
Other Surgery	1	0	-100.00%
Adoption	1	0	-100.00%



Public Services

	03/01/18 to 03/31/18	03/01/19 to 03/31/19	Percent Change	
Dogs	2,011	1,817	-9.65%	
Owner Requested Euthanasia	188	183	-2.66%	
Public S/N Clinic - Microchips Implanted	84	60	-28.57%	
Public S/N Clinic - Surgeries	219	183	-16.44%	
Public S/N Clinic - Animals Vaccinated	134	106	-20.90%	
Bordetella	122	94	-22.95%	
DAPPv	123	102	-17.07%	
Deworming	29	5	-82.76%	
Rabies	107	80	-25.23%	
Vaccine Clinic - Microchips Implanted	145	157	8.28%	
Vaccine Clinic - Animals Vaccinated	1,606	1,445	-10.02%	
Bordetella	1,177	914	-22.34%	
DAPPv	1,453	1,443	-0.69%	
Deworming	719	770	7.09%	
K9 H3N2	385	75	-80.52%	
Rabies	827	771	-6.77%	
Cats	264	245	-7.20%	
Owner Requested Euthanasia	54	33	-38.89%	
Public S/N Clinic - Feline Testing - Cats Tested	1	3	200.00%	
Public S/N Clinic - Microchips Implanted	48	42	-12.50%	
Public S/N Clinic - Surgeries	108	100	-7.41%	
Public S/N Clinic - Animals Vaccinated	92	84	-8.70%	
Deworming	21	6	-71.43%	
FeLV	20	35	75.00%	
FRCPC	92	83	-9.78%	
Rabies	87	72	-17.24%	
Vaccine Clinic - Microchips Implanted	13	18	38.46%	
Vaccine Clinic - Animals Vaccinated	105	117	11.43%	
Deworming	24	42	75.00%	
FeLV	36	55	52.78%	
FRCPC	89	106	19.10%	
Rabies	69	72	4.35%	
Others	13	25	92.31%	
Owner Requested Euthanasia	13	4	-69.23%	
Public S/N Clinic - Surgeries	1	20	1,900.00%	

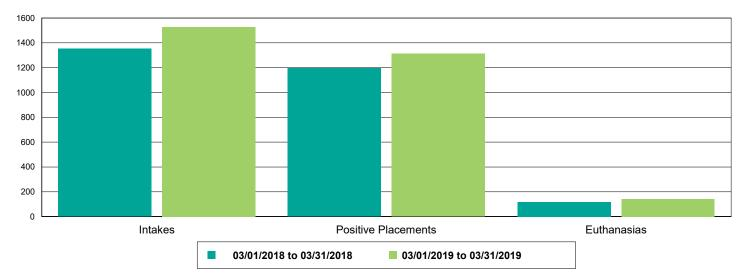


Current Inventory as of 04/14/2019 17:21

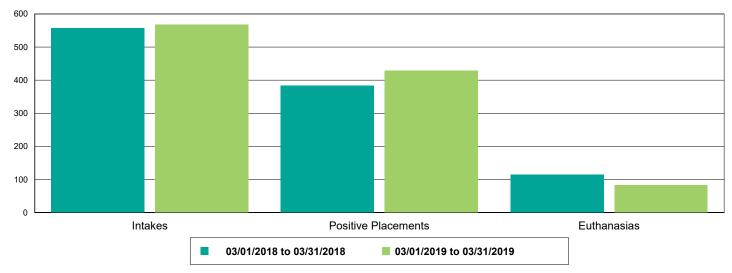
Il Jurisdictions	955
Cats	265
BUNGALOWS	44
EAC	4
FOSTER	134
LIED	79
OFFSITE	4
Dogs	601
BUNGALOWS	167
EAC	7
FOSTER	1 <u>65</u>
LIED	225
OFFSITE	19
WVC	18
Others	89
EAC	4
FOSTER	19
LIED	<u>55</u>
OFFSITE	9
TENT	2



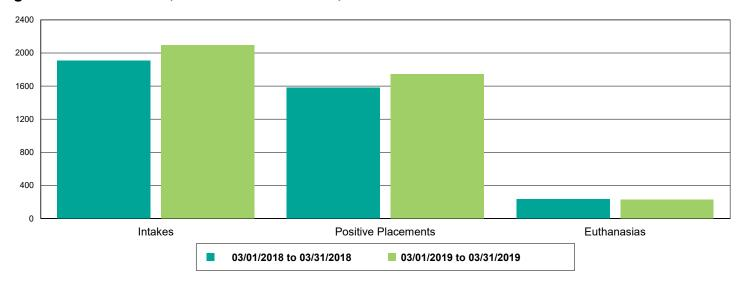
Dog Intakes, Positive Placements, and Euthanasias



Cat Intakes, Positive Placements, and Euthanasias

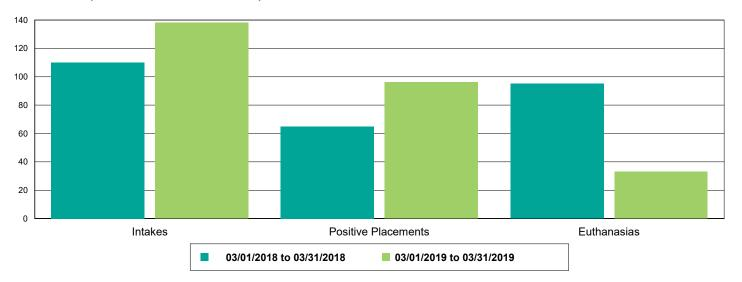


Dogs And Cats Intakes, Positive Placements, and Euthanasias





Other Intakes, Positive Placements, and Euthanasias





Live Release, Euthanasia, and Adoption Return Rates

	03/01/18 to 03/31/18	03/01/19 to 03/31/19	Percent Change
risdictions			
Total			
Live Release Rate	84.17%	87.67%	4.15%
Euthanasia Rate	14.60%	11.84%	-18.89%
Adoption Return Rate	4.90%	7.69%	57.01%
Dogs and Cats			
Live Release Rate	86.14%	88.19%	2.38%
Euthanasia Rate	12.66%	11.40%	-9.90%
Adoption Return Rate	5.02%	7.95%	58.40%
Young (<= 5 mo)			
Live Release Rate	81.88%	92.90%	13.46%
Euthanasia Rate	11.25%	5.46%	-51.43%
Adoption Return Rate	0.00%	1.41%	140.85%
Adult (>= 6 mo)			
Live Release Rate	86.55%	87.71%	1.34%
Euthanasia Rate	12.79%	12.01%	-6.10%
Adoption Return Rate	5.81%	8.55%	47.18%
Dogs			
Live Release Rate	90.33%	89.86%	-0.52%
Euthanasia Rate	8.91%	9.73%	9.13%
Adoption Return Rate	6.55%	8.77%	34.01%
Young (<= 5 mo)			
Live Release Rate	100.00%	95.06%	-4.94%
Euthanasia Rate	0.00%	1.23%	123.46%
Adoption Return Rate	0.00%	0.00%	0.00%
Adult (>= 6 mo)			
Live Release Rate	89.86%	89.56%	-0.33%
Euthanasia Rate	9.35%	10.22%	9.35%
Adoption Return Rate	7.05%	9.31%	32.03%
Cats			
Live Release Rate	75.25%	83.43%	10.88%
Euthanasia Rate	22.40%	16.18%	-27.76%
Adoption Return Rate	1.41%	5.15%	265.98%
Young (<= 5 mo)			
Live Release Rate	70.41%	91.18%	29.50%
Euthanasia Rate	18.37%	8.82%	-51.96%
Adoption Return Rate	0.00%	3.03%	303.03%
Adult (>= 6 mo)			
Live Release Rate	76.40%	81.51%	6.69%
Euthanasia Rate	23.36%	18.00%	-22.92%
Adoption Return Rate	1.97%	5.59%	183.23%
Others			
Live Release Rate	39.88%	72.18%	81.01%
Euthanasia Rate	58.28%	24.81%	-57.43%
Adoption Return Rate	1.79%	1.41%	-21.13%



Young (<= 5 mo)			
Live Release Rate	15.38%	100.00%	550.00%
Euthanasia Rate	80.77%	0.00%	-100.00%
Adoption Return Rate	0.00%	0.00%	0.00%
Adult (>= 6 mo)			
Live Release Rate	44.53%	71.09%	59.67%
Euthanasia Rate	54.01%	25.78%	-52.27%
Adoption Return Rate	1.92%	1.45%	-24.64%