

Intake Totals

	11/01/23 to 11/30/23	11/01/24 to 11/30/24	Percent Change	
All Jurisdictions	1,645	2,022	22.92%	
Dogs	1,134	1,275	12.43%	
Picked up by Animal Control	931	790	-15.15%	
Stray Animals	640	443	-30.78%	
Owner Surrenders	78	139	78.21%	
Confiscations	213	208	-2.35%	
Dropped off at The Animal Foundation	203	485	138.92%	
Stray Animals	102	325	218.63%	
Owner Surrenders	79	129	63.29%	
Adoption Returns	20	29	45.00%	
Born at TAF	2	2	0.00%	
Cats	357	568	59.10%	
Picked up by Animal Control	269	267	-0.74%	
Stray Animals	197	187	-5.08%	
Owner Surrenders	15	21	40.00%	
Confiscations	57	59	3.51%	
Dropped off at The Animal Foundation	88	301	242.05%	
Stray Animals	78	214	174.36%	
Owner Surrenders	8	71	787.50%	
Adoption Returns	2	7	250.00%	
Born at TAF	0	9	900.00%	
Others	154	179	16.23%	
Picked up by Animal Control	117	152	29.91%	
Stray Animals	49	64	30.61%	
Owner Surrenders	0	3	300.00%	
Confiscations	68	85	25.00%	
Dropped off at The Animal Foundation	37	27	-27.03%	
Stray Animals	19	13	-31.58%	
Owner Surrenders	8	14	75.00%	
Born at TAF	10	0	-100.00%	



Outcome Totals

	11/01/23 to 11/30/23	11/01/24 to 11/30/24	Percent Change
Jurisdictions	1,760	2,070	17.61%
Dogs	1,150	1,192	3.65%
Adoption	427	447	4.68%
Died	5	4	-20.00%
Euthanasia	241	184	-23.65%
Missing/Escaped	3	6	100.00%
Returned to Owner	307	336	9.45%
Transfer	167	215	28.74%
Cats	469	657	40.09%
Adoption	261	331	26.82%
Died	8	15	87.50%
Euthanasia	71	108	52.11%
Missing/Escaped	1	2	100.00%
Returned to Owner	22	26	18.18%
RTF	19	34	78.95%
SNR	75	116	54.67%
Transfer	12	25	108.33%
Others	141	221	56.74%
Adoption	77	128	66.23%
Died	24	8	-66.67%
Euthanasia	35	44	25.71%
Missing/Escaped	1	3	200.00%
Returned to Owner	1	19	1,800.00%
RTF	1	0	-100.00%
Transfer	2	19	850.00%



Foster Statistics

	11/01/23 to 11/30/23	11/01/24 to 11/30/24	Percent Change
urisdictions			
Total			
Animals Sent to Foster	151	512	239.07%
Animal Returned from Foster	175	206	17.71%
Foster Parents	99	451	355.56%
Avg. Time in Foster	68	75	9.80%
Dogs			
Animals Sent to Foster	102	370	262.75%
Animal Returned from Foster	81	105	29.63%
Foster Parents	74	357	382.43%
Avg. Time in Foster	34	44	29.63%
Cats			
Animals Sent to Foster	41	136	231.71%
Animal Returned from Foster	87	96	10.34%
Foster Parents	25	93	272.00%
Avg. Time in Foster	105	112	6.64%
Others			
Animals Sent to Foster	8	6	-25.00%
Animal Returned from Foster	7	5	-28.57%
Foster Parents	1	3	200.00%
Avg. Time in Foster	1	5	544.44%



Shelter Surgery Totals

	11/1/23 to 11/30/23	11/1/24 to 11/30/24	Percent Change
Jurisdictions	919	1,040	13.17%
Dogs	545	610	11.93%
Spay/Neuter	541	607	12.20%
Adoption	283	268	-5.30%
Transfer to Partner	84	49	-41.67%
Returned to Owner	135	153	13.33%
Foster	31	134	332.26%
Other Outcomes	8	3	-62.50%
Other Surgery	4	3	-25.00%
Adoption	2	0	-100.00%
Returned to Owner	2	2	0.00%
Foster	0	1	100.00%
Cats	364	424	16.48%
Spay/Neuter	364	424	16.48%
Adoption	168	213	26.79%
Transfer to Partner	3	4	33.33%
Returned to Owner	11	10	-9.09%
SNR	71	100	40.85%
TNR	40	1	-97.50%
Foster	69	93	34.78%
Other Outcomes	2	3	50.00%
Others	10	6	-40.00%
Spay/Neuter	10	6	-40.00%
Adoption	10	6	-40.00%

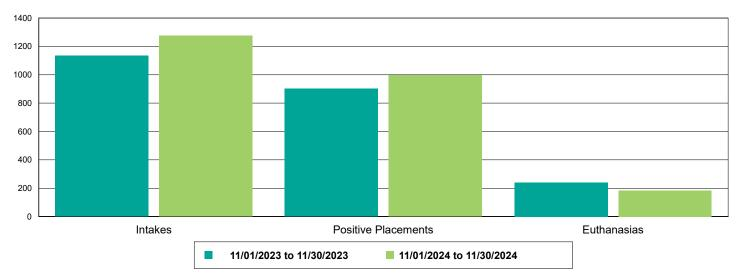


Public Services

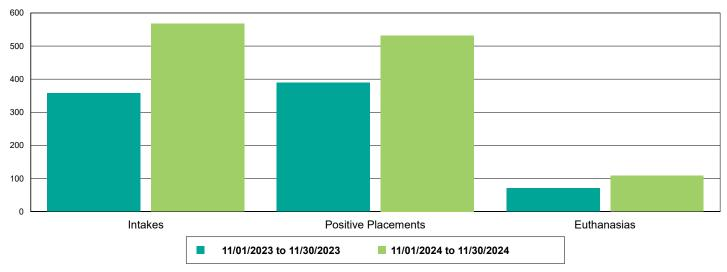
	11/01/23 to 11/30/23	11/01/24 to 11/30/24	Percent Change	
Dogs	239	616	157.74%	
Owner Requested Euthanasia	65	79	21.54%	
Vaccine Clinic - Animals Vaccinated	174	538	209.20%	
Bordetella	107	208	94.39%	
Canine Influenza	0	117	11,700.00%	
DAPPv	170	470	176.47%	
DEWORM	131	211	61.07%	
MICROCHIP	33	105	218.18%	
Rabies	110	315	186.36%	
Cats	59	238	303.39%	
Owner Requested Euthanasia	11	14	27.27%	
Vaccine Clinic - Animals Vaccinated	48	224	366.67%	
DEWORM	32	94	193.75%	
FRCPC	45	217	382.22%	
MICROCHIP	18	32	77.78%	
Rabies	32	147	359.38%	
Others	24	0	-100.00%	
Owner Requested Euthanasia	25	0	-100.00%	



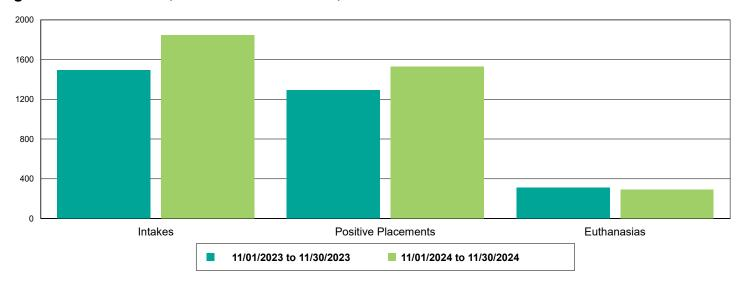
Dog Intakes, Positive Placements, and Euthanasias



Cat Intakes, Positive Placements, and Euthanasias

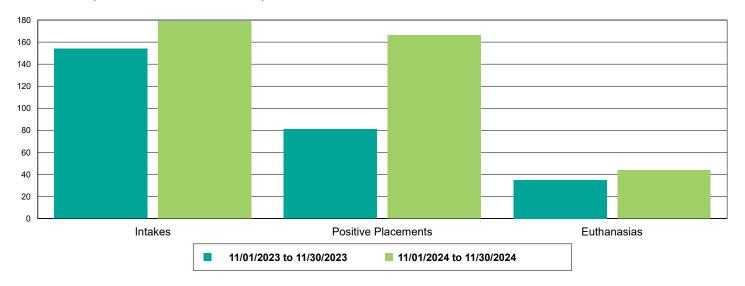


Dogs And Cats Intakes, Positive Placements, and Euthanasias





Other Intakes, Positive Placements, and Euthanasias





Live Release, Euthanasia, and Adoption Return Rates

	11/01/23 to 11/30/23	11/01/24 to 11/30/24	Percent Change
risdictions			
Total			
Live Release Rate	77.90%	81.93%	5.18%
Euthanasia Rate	19.72%	16.23%	-17.67%
Adoption Return Rate	2.88%	3.97%	38.17%
Dogs and Cats			
Live Release Rate	79.68%	82.75%	3.85%
Euthanasia Rate	19.27%	15.79%	-18.05%
Adoption Return Rate	3.20%	4.63%	44.71%
Young (<= 5 mo)			
Live Release Rate	87.55%	87.29%	-0.30%
Euthanasia Rate	8.71%	8.84%	1.45%
Adoption Return Rate	0.55%	2.12%	285.59%
Adult (>= 6 mo)			
Live Release Rate	78.30%	81.64%	4.26%
Euthanasia Rate	21.12%	17.48%	-17.20%
Adoption Return Rate	4.15%	5.72%	37.81%
Dogs			
Live Release Rate	78.35%	83.72%	6.86%
Euthanasia Rate	20.96%	15.44%	-26.34%
Adoption Return Rate	4.68%	6.49%	38.51%
Young (<= 5 mo)			
Live Release Rate	84.42%	97.32%	15.29%
Euthanasia Rate	12.99%	2.68%	-79.38%
Adoption Return Rate	0.00%	1.75%	175.44%
Adult (>= 6 mo)			
Live Release Rate	77.91%	82.31%	5.65%
Euthanasia Rate	21.53%	16.76%	-22.15%
Adoption Return Rate	5.21%	7.18%	37.85%
Cats			
Live Release Rate	82.94%	80.97%	-2.37%
Euthanasia Rate	15.14%	16.44%	8.59%
Adoption Return Rate	0.77%	2.11%	175.98%
Young (<= 5 mo)			
Live Release Rate	89.02%	82.80%	-6.99%
Euthanasia Rate	6.71%	11.60%	72.95%
Adoption Return Rate	0.72%	2.23%	210.61%
Adult (>= 6 mo)			
Live Release Rate	79.67%	79.85%	0.23%
Euthanasia Rate	19.67%	19.41%	-1.33%
Adoption Return Rate	0.82%	1.97%	140.79%



Others			
Live Release Rate	57.45%	75.11%	30.75%
Euthanasia Rate	24.82%	19.91%	-19.79%
Adoption Return Rate	0.00%	0.00%	0.00%
Young (<= 5 mo)			
Live Release Rate	50.00%	0.00%	-100.00%
Euthanasia Rate	50.00%	0.00%	-100.00%
Adoption Return Rate	0.00%	0.00%	0.00%
Adult (>= 6 mo)			
Live Release Rate	58.02%	75.11%	29.47%
Euthanasia Rate	22.90%	19.91%	-13.06%
Adoption Return Rate	0.00%	0.00%	0.00%