

Intake Totals

	07/01/23 to 07/31/23	07/01/24 to 07/31/24	Percent Change
All Jurisdictions	2,385	2,727	14.34%
Dogs	1,375	1,478	7.49%
Picked up by Animal Control	1,149	1,030	-10.36%
Stray Animals	690	621	-10.00%
Owner Surrenders	115	146	26.96%
Confiscations	344	263	-23.55%
Dropped off at The Animal Foundation	226	448	98.23%
Stray Animals	126	295	134.13%
Owner Surrenders	66	110	66.67%
Adoption Returns	25	31	24.00%
Born at TAF	9	12	33.33%
Cats	557	907	62.84%
Picked up by Animal Control	383	446	16.45%
Stray Animals	271	335	23.62%
Owner Surrenders	24	22	-8.33%
Confiscations	88	89	1.14%
Dropped off at The Animal Foundation	174	461	164.94%
Stray Animals	122	397	225.41%
Owner Surrenders	39	53	35.90%
Adoption Returns	5	10	100.00%
Born at TAF	8	1	-87.50%
Others	453	342	-24.50%
Picked up by Animal Control	389	301	-22.62%
Stray Animals	88	121	37.50%
Owner Surrenders	49	6	-87.76 <u>%</u>
Confiscations	252	174	-30.95%
Dropped off at The Animal Foundation	64	41	-35.94%
Stray Animals	10	13	30.00%
Owner Surrenders	5	11	120.00%
Adoption Returns	1	0	-100.00%
Born at TAF	48	17	-64.58%



Outcome Totals

	07/01/23 to 07/31/23	07/01/24 to 07/31/24	Percent Change
Jurisdictions	2,178	2,522	15.79%
Dogs	1,246	1,356	8.83%
Adoption	494	575	16.40%
Died	10	4	-60.00%
Euthanasia	279	167	-40.14%
Missing/Escaped	2	5	150.00%
Returned to Owner	308	379	23.05%
Transfer	153	226	47.71%
Cats	588	844	43.54%
Adoption	314	436	38.85%
Died	20	23	15.00%
- Euthanasia	119	108	-9.24%
Missing/Escaped	1	0	-100.00%
Returned to Owner	24	39	62.50%
RTF	16	31	93.75%
SNR	70	143	104.29%
Transfer	24	64	166.67%
Others	344	322	-6.40%
Adoption	187	171	-8.56%
Died	58	27	-53.45%
Euthanasia	78	97	24.36%
Returned to Owner	8	10	25.00%
RTF	1	3	200.00%
Transfer	12	14	16.67%



Foster Statistics

	07/01/23 to 07/31/23	07/01/24 to 07/31/24	Percent Change
risdictions			
Total			
Animals Sent to Foster	199	382	91.96%
Animal Returned from Foster	275	370	34.55%
Foster Parents	95	185	94.74%
Avg. Time in Foster	76	76	-0.02%
Dogs			
Animals Sent to Foster	94	112	19.15%
Animal Returned from Foster	102	146	43.14%
Foster Parents	61	87	42.62%
Avg. Time in Foster	120	65	-45.54%
Cats			
Animals Sent to Foster	81	263	224.69%
Animal Returned from Foster	141	222	57.45%
Foster Parents	35	96	174.29%
Avg. Time in Foster	59	85	43.60%
Others			
Animals Sent to Foster	24	7	-70.83%
Animal Returned from Foster	32	2	-93.75%
Foster Parents	3	3	0.00%
Avg. Time in Foster	16	1	-94.15%



Shelter Surgery Totals

	7/1/2023 to 7/31/2023	7/1/2024 to 7/31/2024	Percent Change
All Jurisdictions	910	1,096	20.44%
Dogs	545	621	13.94%
Spay/Neuter	544	619	13.79%
Adoption	325	311	-4.31%
Transfer to Partner	39	57	46.15%
Returned to Owner	140	185	32.14%
Foster	33	62	87.88%
Other Outcomes	7	4	-42.86%
Other Surgery	1	2	100.00%
Adoption	1	0	-100.00%
Returned to Owner	0	2	200.00%
Cats	329	464	41.03%
Spay/Neuter	329	464	41.03%
Adoption	245	257	4.90%
Transfer to Partner	4	10	150.00%
Returned to Owner	10	15	50.00%
SNR	39	108	176.92%
Foster	27	71	162.96%
Other Outcomes	4	3	-25.00%
Others	36	11	-69.44%
Spay/Neuter	36	11	-69.44%
Adoption	34	8	-76.47%
Transfer to Partner	1	2	100.00%
Foster	1	0	-100.00%
Other Outcomes	0	1	100.00%

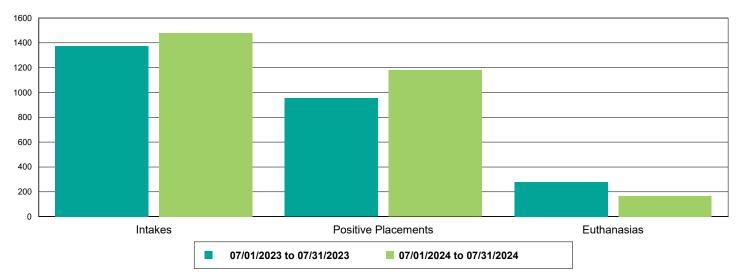


Public Services

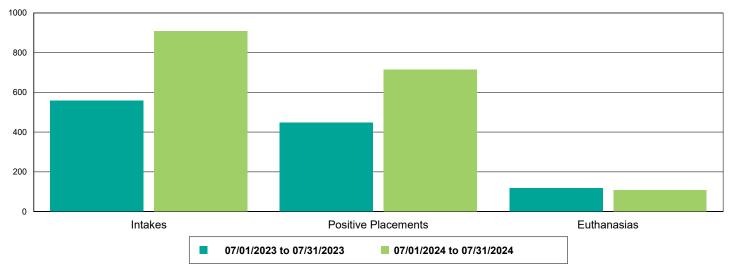
	07/01/23 to 07/31/23	07/01/24 to 07/31/24	Percent Change	
Dogs	189	659	248.68%	
Owner Requested Euthanasia	67	84	25.37%	
Public S/N Clinic - Animals Vaccinated	1	0	-100.00%	
Bordetella	1	0	-100.00%	
DAPPv	1	0	-100.00%	
Rabies	1	0	-100.00%	
Vaccine Clinic - Animals Vaccinated	121	575	375.21%	
Bordetella	94	323	243.62%	
DAPPv	113	511	352.21%	
DEWORM	78	305	291.03%	
MICROCHIP	13	113	769.23%	
Rabies	83	343	313.25%	
Cats	43	191	344.19%	
Owner Requested Euthanasia	13	10	-23.08%	
Vaccine Clinic - Animals Vaccinated	30	181	503.33%	
DEWORM	25	104	316.00%	
FeLV	0	2	200.00%	
FRCPC	30	159	430.00%	
MICROCHIP	11	27	145.45%	
Rabies	17	122	617.65%	
Others	1	77	7,600.00%	
Owner Requested Euthanasia	0	77	7,700.00%	



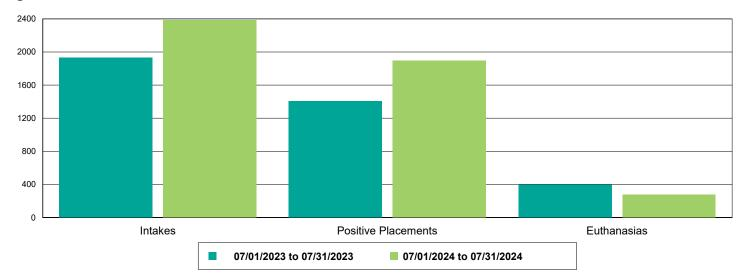
Dog Intakes, Positive Placements, and Euthanasias



Cat Intakes, Positive Placements, and Euthanasias

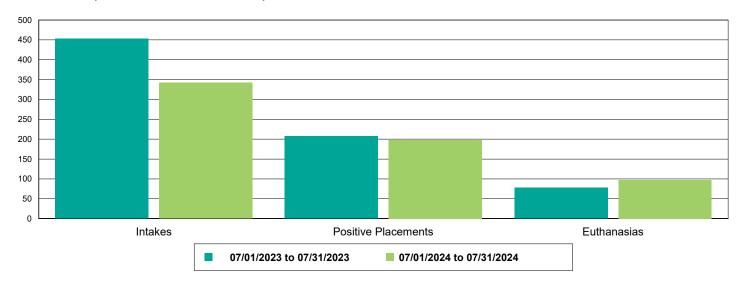


Dogs And Cats Intakes, Positive Placements, and Euthanasias





Other Intakes, Positive Placements, and Euthanasias





Live Release, Euthanasia, and Adoption Return Rates

	07/01/23 to 07/31/23	07/01/24 to 07/31/24	Percent Chang
risdictions			
Total			
Live Release Rate	73.97%	82.91%	12.09%
Euthanasia Rate	21.85%	14.75%	-32.51%
Adoption Return Rate	3.12%	3.47%	11.33%
Dogs and Cats			
Live Release Rate	76.50%	86.05%	12.48%
Euthanasia Rate	21.70%	12.50%	-42.40%
Adoption Return Rate	3.71%	4.06%	9.23%
Young (<= 5 mo)			
Live Release Rate	83.89%	84.96%	1.28%
Euthanasia Rate	11.85%	11.24%	-5.14%
Adoption Return Rate	0.72%	2.09%	190.05%
Adult (>= 6 mo)			·
Live Release Rate	74.29%	86.46%	16.38%
Euthanasia Rate	24.65%	12.98%	-47.34%
Adoption Return Rate	5.27%	5.25%	-0.51%
Dogs			
Live Release Rate	76.65%	87.02%	13.54%
Euthanasia Rate	22.39%	12.32%	-45.00%
Adoption Return Rate	5.06%	5.39%	6.53%
Young (<= 5 mo)			
Live Release Rate	92.31%	95.54%	3.50%
Euthanasia Rate	5.77%	2.68%	-53.57%
Adoption Return Rate	0.00%	2.00%	200.00%
Adult (>= 6 mo)			
Live Release Rate	75.22%	86.25%	14.67%
Euthanasia Rate	23.91%	13.18%	-44.85%
Adoption Return Rate	5.66%	5.71%	1.03%
Cats			
Live Release Rate	76.19%	84.48%	10.88%
Euthanasia Rate	20.24%	12.80%	-36.77%
Adoption Return Rate	1.59%	2.29%	44.04%
Young (<= 5 mo)			
Live Release Rate	81.13%	82.56%	1.75%
Euthanasia Rate	13.84%	13.18%	-4.71%
Adoption Return Rate	0.89%	2.11%	137.20%
Adult (>= 6 mo)			
Live Release Rate	70.37%	87.18%	23.89%
Euthanasia Rate	27.78%	12.25%	-55.90%
Adoption Return Rate	3.37%	2.88%	-14.42%



Others			
Live Release Rate	60.47%	61.49%	1.70%
Euthanasia Rate	22.67%	30.12%	32.86%
Adoption Return Rate	0.53%	0.00%	-100.00%
Young (<= 5 mo)			
Live Release Rate	86.96%	12.50%	-85.63%
Euthanasia Rate	13.04%	37.50%	187.50%
Adoption Return Rate	0.00%	0.00%	0.00%
Adult (>= 6 mo)			
Live Release Rate	58.57%	62.74%	7.12%
Euthanasia Rate	23.36%	29.94%	28.13%
Adoption Return Rate	0.59%	0.00%	-100.00%