

Intake Totals

	05/01/23 to 05/31/23	05/01/24 to 05/31/24	Percent Change
All Jurisdictions	2,129	2,485	16.72%
Dogs	1,159	1,284	10.79%
Picked up by Animal Control	967	883	-8.69%
Stray Animals	596	557	-6.54%
Owner Surrenders	95	96	1.05%
Confiscations	276	230	-16.67%
Dropped off at The Animal Foundation	192	401	108.85%
Stray Animals	95	196	106.32%
Owner Surrenders	70	162	131.43%
Adoption Returns	20	43	115.00%
Born at TAF	7	0	-100.00%
Cats	668	1,059	58.53%
Picked up by Animal Control	455	543	19.34%
Stray Animals	287	443	54.36%
Owner Surrenders	73	40	-45.21%
Confiscations	95	60	-36.84%
Dropped off at The Animal Foundation	213	516	142.25%
Stray Animals	190	430	126.32%
Owner Surrenders	21	76	261.90%
Adoption Returns	2	4	100.00%
Born at TAF	0	6	600.00%
Others	302	142	-52.98%
Picked up by Animal Control	226	97	-57.08%
Stray Animals	98	77	-21.43%
Owner Surrenders	40	0	-100.00%
Confiscations	88	20	-77.27%
Dropped off at The Animal Foundation	76	45	-40.79%
Stray Animals	34	29	-14.71%
Owner Surrenders	36	13	-63.89%
Born at TAF	6	3	-50.00%



Outcome Totals

	05/01/23 to 05/31/23	05/01/24 to 05/31/24	Percent Change
All Jurisdictions	2,026	2,228	9.97%
Dogs	1,100	1,240	12.73%
Adoption	359	508	41.50%
Died	3	4	33.33%
Euthanasia	242	212	-12.40%
Missing/Escaped	2	5	150.00%
Returned to Owner	309	321	3.88%
Transfer	185	190	2.70%
Cats	581	825	42.00%
Adoption	265	404	52.45%
Died	36	38	5.56%
Euthanasia	131	156	19.08%
Missing/Escaped	0	1	100.00%
Returned to Owner	21	29	38.10%
RTF	14	32	128.57%
SNR	52	137	163.46%
Transfer	62	28	-54.84%
Others	345	163	-52.75%
Adoption	81	67	-17.28%
Died	8	6	-25.00%
Euthanasia	145	43	-70.34%
Missing/Escaped	1	0	-100.00%
Returned to Owner	56	6	-89.29%
RTF	10	2	-80.00%
Transfer	44	39	-11.36%



Foster Statistics

Uurisdictions Total <u>Animals Sent to Foster</u>	329 273	374	13.68%
		374	13.68%
Animals Sent to Foster		374	13.68%
	273		1010070
Animal Returned from Foster		268	-1.83%
Foster Parents	163	184	12.88%
Avg. Time in Foster	44	50	11.95%
Dogs			
Animals Sent to Foster	111	108	-2.70%
Animal Returned from Foster	69	86	24.64%
Foster Parents	88	95	7.95%
Avg. Time in Foster	20	52	165.21%
Cats			
Animals Sent to Foster	209	240	14.83%
Animal Returned from Foster	201	157	-21.89%
Foster Parents	76	88	15.79%
Avg. Time in Foster	54	55	3.37%
Others			
Animals Sent to Foster	9	26	188.89%
Animal Returned from Foster	3	25	733.33%
Foster Parents	4	3	-25.00%
Avg. Time in Foster	4	6	36.21%



Shelter Surgery Totals

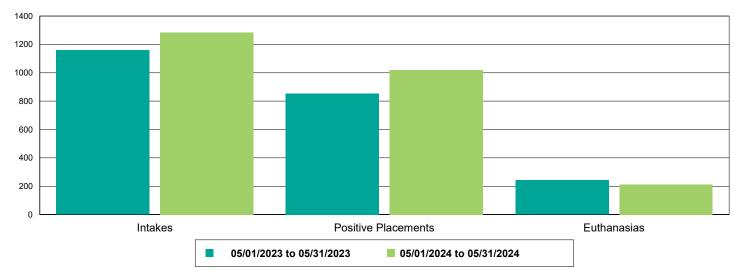
	5/1/2023 to 5/31/2023	5/1/2024 to 5/31/2024	Percent Change
Jurisdictions	842	1,056	25.42%
Dogs	479	572	19.42%
Spay/Neuter	477	572	19.92%
Adoption	256	300	17.19%
Transfer to Partner	49	71	44.90%
Returned to Owner	135	141	4.44%
Foster	26	49	88.46%
Other Outcomes	11	11	0.00%
Other Surgery	2	0	-100.00%
Returned to Owner	1	0	-100.00%
Foster	1	0	-100.00%
Cats	341	479	40.47%
Spay/Neuter	341	479	40.47%
Adoption	228	329	44.30%
Transfer to Partner	15	4	-73.33%
Returned to Owner	6	4	-33.33%
SNR	48	94	95.83%
Foster	41	43	4.88%
Other Outcomes	3	5	66.67%
Others	22	5	-77.27%
Spay/Neuter	22	5	-77.27%
Adoption	10	1	-90.00%
Transfer to Partner	2	4	100.00%
Returned to Owner	10	0	-100.00%



Public Services

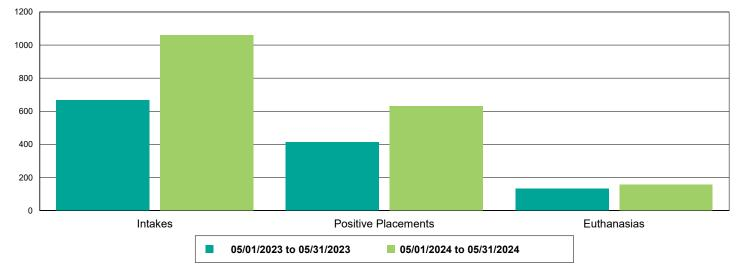
	05/01/23 to 05/31/23	05/01/24 to 05/31/24	Percent Change	
Dogs	131	639	387.79%	
Owner Requested Euthanasia	62	79	27.42%	
Public S/N Clinic - Microchips Implanted	0	1	100.00%	
Public S/N Clinic - Animals Vaccinated	0	1	100.00%	
Bordetella	0	1	100.00%	
DAPPv	0	1	100.00%	
Rabies	0	1	100.00%	
Vaccine Clinic - Animals Vaccinated	69	559	710.14%	
Bordetella	37	326	781.08%	
DAPPv	62	527	750.00%	
DEWORM	40	322	705.00%	
MICROCHIP	8	72	800.00%	
Rabies	50	371	642.00%	
Cats	26	147	465.38%	
Owner Requested Euthanasia	17	9	-47.06%	
Vaccine Clinic - Animals Vaccinated	9	138	1,433.33%	
DEWORM	5	86	1,620.00%	
FeLV	0	1	100.00%	
FRCPC	9	137	1,422.22%	
MICROCHIP	0	21	2,100.00%	
Rabies	5	81	1,520.00%	
Others	1	0	-100.00%	
Owner Requested Euthanasia	2	0	-100.00%	



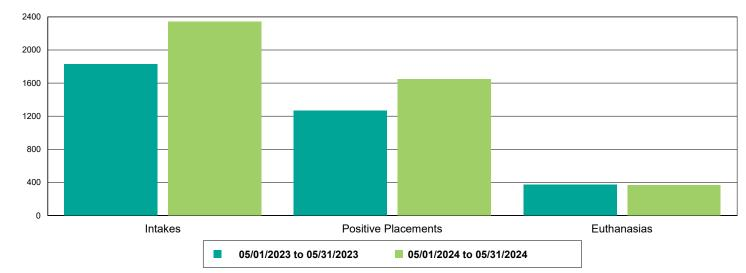


Dog Intakes, Positive Placements, and Euthanasias

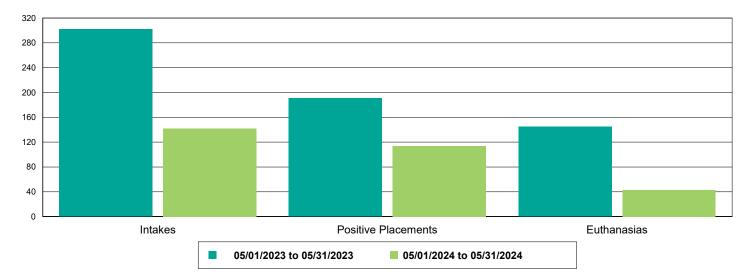
Cat Intakes, Positive Placements, and Euthanasias



Dogs And Cats Intakes, Positive Placements, and Euthanasias







Other Intakes, Positive Placements, and Euthanasias



Live Release, Euthanasia, and Adoption Return Rates

	05/01/23 to 05/31/23	05/01/24 to 05/31/24	Percent Change
irisdictions			
Total			
Live Release Rate	71.96%	79.13%	9.96%
Euthanasia Rate	25.57%	18.45%	-27.85%
Adoption Return Rate	3.12%	4.80%	53.84%
Dogs and Cats			
Live Release Rate	75.37%	79.85%	5.95%
Euthanasia Rate	22.19%	17.82%	-19.69%
Adoption Return Rate	3.53%	5.15%	46.17%
Young (<= 5 mo)			
Live Release Rate	77.94%	78.67%	0.94%
Euthanasia Rate	14.63%	15.29%	4.54%
Adoption Return Rate	0.43%	0.57%	34.48%
Adult (>= 6 mo)			
Live Release Rate	74.53%	80.23%	7.65%
Euthanasia Rate	24.68%	18.62%	-24.56%
Adoption Return Rate	5.38%	7.98%	48.18%
Dogs			
Live Release Rate	77.55%	82.18%	5.97%
Euthanasia Rate	22.00%	17.10%	-22.29%
Adoption Return Rate	5.57%	8.46%	51.94%
Young (<= 5 mo)			
Live Release Rate	94.23%	89.01%	-5.54%
Euthanasia Rate	5.77%	10.99%	90.48%
Adoption Return Rate	2.17%	1.75%	-19.30%
Adult (>= 6 mo)			
Live Release Rate	75.80%	81.64%	7.69%
Euthanasia Rate	23.69%	17.58%	-25.80%
Adoption Return Rate	<u> </u>	9.31%	53.41%
Cats	0.0170		
Live Release Rate	71.26%	76.36%	7.17%
Euthanasia Rate	22.55%	18.91%	-16.14%
Adoption Return Rate	0.75%	0.99%	31.19%
	0070	/*	2
Young (<= 5 mo)	70 5004	70.05%	E 000/
Live Release Rate	72.52%	76.35%	5.28%
Euthanasia Rate	17.57%	16.26%	-7.49%
Adoption Return Rate	0.00%	0.34%	34.36%
Adult (>= 6 mo)			
Live Release Rate	69.78%	76.37%	9.45%
Euthanasia Rate	28.36%	21.48%	-24.26%
Adoption Return Rate	2.60%	2.65%	2.21%



Others			
Live Release Rate	55.36%	69.94%	26.33%
Euthanasia Rate	42.03%	26.38%	-37.23%
Adoption Return Rate	0.00%	0.00%	0.00%
Young (<= 5 mo)			
Live Release Rate	100.00%	88.89%	-11.11%
Euthanasia Rate	0.00%	5.56%	555.56%
Adoption Return Rate	0.00%	0.00%	0.00%
Adult (>= 6 mo)			
Live Release Rate	54.30%	67.59%	24.46%
Euthanasia Rate	43.03%	28.97%	-32.68%
Adoption Return Rate	0.00%	0.00%	0.00%