

Intake Totals

	01/01/14 to 12/31/14	01/01/15 to 12/31/15	Percent Change
risdictions	33,990	30,401	-10.56%
Dogs	18,508	16,628	-10.16%
Picked up by Animal Control	10,101	9,211	-8.81%
Stray Animals	7,255	6,636	-8.53%
Owner Surrenders	647	665	2.78%
Confiscations	2,199	1,910	-13.14%
Dropped off at The Animal Foundation	8,407	7,417	-11.78%
Stray Animals	5,193	4,726	-8.99%
Owner Surrenders	2,588	2,085	-19.44%
Adoption Returns	505	552	9.31%
Born at TAF	121	54	-55.37%
Cats	12,945	11,622	-10.22%
Picked up by Animal Control	7,749	7,067	-8.80%
Stray Animals	6,634	5,843	-11.92%
Owner Surrenders	479	420	-12.32%
Confiscations	636	804	26.42%
Dropped off at The Animal Foundation	5,196	4,555	-12.34%
Stray Animals	3,836	3,417	-10.92%
Owner Surrenders	1,100	916	-16.73%
Adoption Returns	137	121	-11.68%
Born at TAF	123	101	-17.89%
Others	2,537	2,151	-15.21%
Picked up by Animal Control	1,569	1,509	-3.82%
Stray Animals	807	716	-11.28%
Owner Surrenders	106	228	115.09%
Confiscations	656	564	-14.02%
Born at TAF	0	1	100.00%
Dropped off at The Animal Foundation	968	642	-33.68%
Stray Animals	565	412	-27.08%
Owner Surrenders	260	173	-33.46%
Adoption Returns	23	13	-43.48%
Born at TAF	120	44	-63.33%



Outcome Totals

	01/01/14 to 12/31/14	01/01/15 to 12/31/15	Percent Change
urisdictions	34,221	30,532	-10.78%
Dogs	18,589	16,766	-9.81%
Adoption	7,620	7,604	-0.21%
Died	74	52	-29.73%
Euthanasia	4,722	3,049	-35.43%
Missing/Escaped	15	11	-26.67%
Returned to Owner	4,096	4,047	-1.20%
Transfer	2,062	2,003	-2.86%
Cats	12,999	11,624	-10.58%
Adoption	3,685	3,663	-0.60%
Died	107	111	3.74%
Euthanasia	8,430	6,358	-24.58%
Missing/Escaped	13	9	-30.77%
Returned to Owner	488	530	8.61%
RTF	0	251	25,100.00%
SNR	0	380	38,000.00%
Transfer	276	322	16.67%
Others	2,633	2,142	-18.65%
Adoption	1,015	965	-4.93%
Died	124	94	-24.19%
Euthanasia	676	756	11.83%
Missing/Escaped	23	20	-13.04%
Returned to Owner	481	81	-83.16%
RTF	0	3	300.00%
Transfer	314	223	-28.98%



Foster Statsistics

	01/01/14 to 12/31/14	01/01/15 to 12/31/15	Percent Change
risdictions			
Total			
Animals Sent to Foster	1,928	1,573	-18.41%
Animal Returned from Foster	2,005	1,599	-20.25%
Foster Parents	474	421	-11.18%
Avg. Time in Foster	44	34	-23.59%
Dogs			
Animals Sent to Foster	646	455	-29.57%
Animal Returned from Foster	695	470	-32.37%
Foster Parents	224	203	-9.38%
Avg. Time in Foster	51	36	-29.09%
Cats			
Animals Sent to Foster	1,198	1,044	-12.85%
Animal Returned from Foster	1,223	1,041	-14.88%
Foster Parents	280	241	-13.93%
Avg. Time in Foster	37	32	-14.93%
Others			
Animals Sent to Foster	84	74	-11.90%
Animal Returned from Foster	87	88	1.15%
Foster Parents	26	24	-7.69%
Avg. Time in Foster	81	42	-48.86%



Shelter Surgery Totals

	01/01/14 to 12/31/14	01/01/15 to 12/31/15	Percent Change
Jurisdictions	11,895	12,216	2.63%
Dogs	8,769	8,446	-3.82%
Spay/Neuter	8,593	8,184	-5.00%
Adoption	5,712	5,611	-1.80%
Transfer to Partner	1,307	1,021	-28.01%
Returned to Owner	1,366	1,315	-3.88%
Other Outcomes	208	237	12.24%
Other Surgery	176	262	32.82%
Adoption	110	153	28.10%
Transfer to Partner	34	32	-6.25%
Returned to Owner	4	11	63.64%
Other Outcomes	28	66	57.58%
Cats	2,911	3,497	16.76%
Spay/Neuter	2,897	3,453	16.10%
Adoption	2,485	2,752	9.70%
Transfer to Partner	149	103	-44.66%
Returned to Owner	61	78	21.79%
SNR	0	336	100.00%
TNR	0	19	100.00%
Other Outcomes	202	165	-22.42%
Other Surgery	14	44	68.18%
Adoption	5	21	76.19%
Transfer to Partner	2	1	-100.00%
SNR	0	1	100.00%
Other Outcomes	7	21	66.67%
Others	215	273	21.25%
Spay/Neuter	214	271	21.03%
Adoption	191	242	21.07%
Transfer to Partner	22	20	-10.00%
Other Outcomes	1	9	88.89%
Other Surgery	1	2	50.00%
Adoption	1	1	0.00%
Other Outcomes	0	1	100.00%

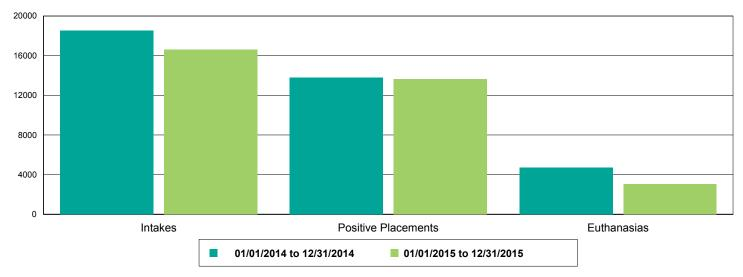


Public Services

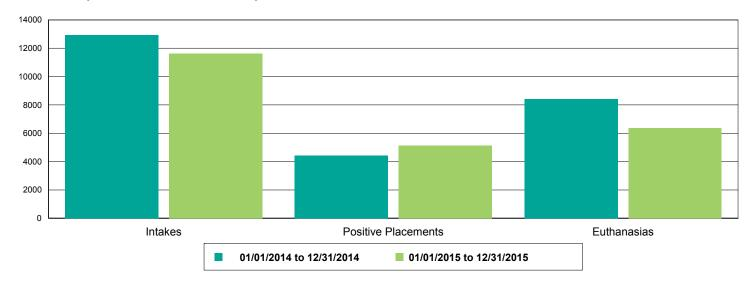
	01/01/14 to 12/31/14	01/01/15 to 12/31/15	Percent Change	
Dogs	14,947	14,756	-1.28%	
Owner Requested Euthanasia	1,450	1,602	10.48%	
Public S/N Clinic - Microchips Implanted	1,013	741	-26.85%	
Public S/N Clinic - Surgeries	2,527	2,089	-17.33%	
Public S/N Clinic - Animals Vaccinated	1,642	1,355	-17.48%	
Bordetella	1,572	1,278	-18.70%	
DAPPv	1,364	1,248	-8.50%	
Deworming	447	140	-68.68%	
K9 H3N8	23	17	-26.09%	
Rabies	1,101	991	-9.99%	
Vaccine Clinic - Microchips Implanted	2,226	1,537	-30.95%	
Vaccine Clinic - Animals Vaccinated	10,840	11,451	5.64%	
Bordetella	10,070	10,889	8.13%	
DAPPv	11,389	12,215	7.25%	
Deworming	4,712	5,931	25.87%	
K9 H3N8	169	157	-7.10%	
Parvo	678	904	33.33%	
Rabies	7,412	7,530	1.59%	
Cats	2,513	2,233	-11.14%	
Owner Requested Euthanasia	475	492	3.58%	
Public S/N Clinic - Feline Testing - Cats Tested	18	22	22.22%	
Public S/N Clinic - Microchips Implanted	253	231	-8.70%	
Public S/N Clinic - Surgeries	810	630	-22.22%	
Public S/N Clinic - Animals Vaccinated	685	553	-19.27%	
Deworming	86	50	-41.86%	
FeLV	404	244	-39.60%	
FVRCP	663	541	-18.40%	
Rabies	618	486	-21.36%	
Vaccine Clinic - Microchips Implanted	366	212	-42.08%	
Vaccine Clinic - Animals Vaccinated	1,096	1,121	2.28%	
Deworming	273	346	26.74%	
FeLV	480	431	-10.21%	
FRCPC	1,039	1,123	8.08%	
Rabies	793	761	-4.04%	
Others	29	32	10.34%	
Owner Requested Euthanasia	27	32	18.52%	
Public S/N Clinic - Microchips Implanted	1	1	0.00%	
Vaccine Clinic - Animals Vaccinated	1	1	0.00%	
Rabies	1	0	-100.00%	



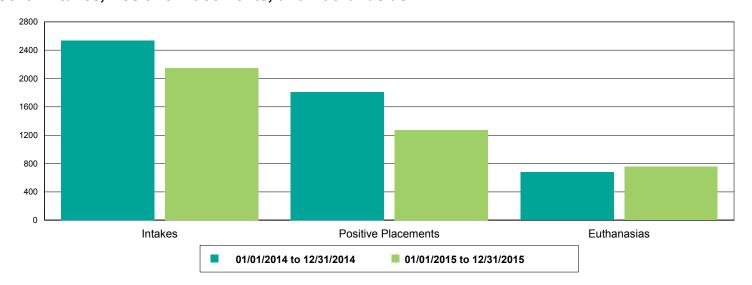
Dog Intakes, Positive Placements, and Euthanasias



Cat Intakes, Positive Placements, and Euthanasias



Other Intakes, Positive Placements, and Euthanasias





Live Release, Euthanasia, and Adoption Return Rates

	01/01/14 to 12/31/14	01/01/15 to 12/31/15	Percent Change
risdictions			
Total			
Live Release Rate	58.54%	65.74%	12.30%
Euthanasia Rate	40.42%	33.29%	-17.64%
Adoption Return Rate	5.40%	5.61%	3.84%
Dogs			
Live Release Rate	74.11%	81.44%	9.88%
Euthanasia Rate	25.41%	18.19%	-28.42%
Adoption Return Rate	6.63%	7.26%	9.44%
Young (<= 5 mo)			
Live Release Rate	84.87%	88.57%	4.35%
Euthanasia Rate	13.15%	10.49%	-20.24%
Adoption Return Rate	4.11%	3.43%	-16.67%
Adult (>= 6 mo)			
Live Release Rate	72.80%	80.80%	11.00%
Euthanasia Rate	26.91%	18.88%	-29.85%
Adoption Return Rate	7.18%	7.79%	8.54%
	7.1070	7.1070	0.0170
Cats	0.4.000/	44.070/	20.000/
Live Release Rate	34.22%	44.27%	29.39%
Euthanasia Rate	64.86% 3.72%	54.70% 3.30%	-15.67% 11.15%
Adoption Return Rate	3.1270	3.30%	-11.15%
Young (<= 5 mo)			
Live Release Rate	49.68%	54.99%	10.70%
Euthanasia Rate	48.26%	42.67%	-11.59%
Adoption Return Rate	1.92%	1.94%	0.83%
Adult (>= 6 mo)			
Live Release Rate	26.89%	39.31%	46.17%
Euthanasia Rate	72.72%	60.26%	-17.13%
Adoption Return Rate	5.80%	4.79%	-17.38%
Others			
Live Release Rate	68.74%	59.38%	-13.61%
Euthanasia Rate	25.67%	35.29%	37.47%
Adoption Return Rate	2.27%	1.35%	-40.55%
Young (<= 5 mo)			
Live Release Rate	49.04%	54.74%	11.62%
Euthanasia Rate	24.52%	31.05%	26.65%
Adoption Return Rate	2.25%	1.28%	-42.95%
Adult (>= 6 mo)			
Live Release Rate	70.43%	59.84%	-15.05%
Euthanasia Rate	25.77%	35.71%	38.54%
Adoption Return Rate	2.27%	1.35%	-40.34%