

Intake Totals

	04/01/23 to 04/30/23	04/01/24 to 04/30/24	Percent Change
All Jurisdictions	1,787	2,324	30.05%
Dogs	1,026	1,310	27.68%
Picked up by Animal Control	864	833	-3.59%
Stray Animals	570	536	-5.96%
Owner Surrenders	70	105	50.00%
Confiscations	224	192	-14.29%
Dropped off at The Animal Foundation	162	477	194.44%
Stray Animals	84	259	208.33%
Owner Surrenders	66	155	134.85%
Adoption Returns	9	38	322.22%
Born at TAF	3	25	733.33%
Cats	530	817	54.15%
Picked up by Animal Control	363	478	31.68%
Stray Animals	269	383	42.38%
Owner Surrenders	13	10	-23.08%
Confiscations	81	85	4.94%
Dropped off at The Animal Foundation	167	339	102.99%
Stray Animals	138	290	110.14%
Owner Surrenders	24	46	91.67%
Adoption Returns	0	2	200.00%
Born at TAF	5	1	-80.00%
Others	231	197	-14.72%
Picked up by Animal Control	202	116	-42.57%
Stray Animals	64	61	-4.69%
Owner Surrenders	12	3	-75.00%
Confiscations	126	52	-58.73%
Dropped off at The Animal Foundation	29	81	179.31%
Stray Animals	18	44	144.44%
Owner Surrenders	11	10	-9.09%
Adoption Returns	0	1	100.00%
Born at TAF	0	26	2,600.00%



Outcome Totals

	04/01/23 to 04/30/23	04/01/24 to 04/30/24	Percent Change
urisdictions	1,577	2,077	31.71%
Dogs	1,051	1,252	19.12%
Adoption	392	586	49.49%
Died	5	7	40.00%
Euthanasia	198	176	-11.11%
Missing/Escaped	3	2	-33.33%
Returned to Owner	293	316	7.85%
Transfer	160	165	3.13%
Cats	401	608	51.62%
Adoption	140	223	59.29%
Died	24	45	87.50%
Euthanasia	107	115	7.48%
Returned to Owner	34	27	-20.59%
RTF	18	26	44.44%
SNR	50	105	110.00%
Transfer	28	67	139.29%
Others	125	217	73.60%
Adoption	61	120	96.72%
Died	4	25	525.00%
Euthanasia	42	29	-30.95%
Missing/Escaped	0	1	100.00%
Returned to Owner	13	11	-15.38%
RTF	0	5	500.00%
Transfer	5	26	420.00%



Foster Statistics

	04/01/23 to 04/30/23	04/01/24 to 04/30/24	Percent Change
ırisdictions			
Total			
Animals Sent to Foster	284	425	49.65%
Animal Returned from Foster	145	298	105.52%
Foster Parents	121	172	42.15%
Avg. Time in Foster	73	55	-24.25%
Dogs			
Animals Sent to Foster	69	90	30.43%
Animal Returned from Foster	68	148	117.65%
Foster Parents	51	73	43.14%
Avg. Time in Foster	43	61	40.66%
Cats			
Animals Sent to Foster	213	310	45.54%
Animal Returned from Foster	72	128	77.78%
Foster Parents	70	95	35.71%
Avg. Time in Foster	84	55	-33.84%
Others			
Animals Sent to Foster	2	25	1,150.00%
Animal Returned from Foster	5	22	340.00%
Foster Parents	1	6	500.00%
Avg. Time in Foster	313	15	-95.34%



Shelter Surgery Totals

	4/1/2023 to 4/30/2023	4/1/2024 to 4/30/2024	Percent Change
lurisdictions	697	876	25.68%
Dogs	510	631	23.73%
Spay/Neuter	509	630	23.77%
Adoption	268	336	25.37%
Transfer to Partner	63	57	-9.52%
Returned to Owner	128	177	38.28%
Foster	38	58	52.63%
Other Outcomes	12	2	-83.33%
Other Surgery	1	1	0.00%
Foster	1	1	0.00%
Cats	180	237	31.67%
Spay/Neuter	180	237	31.67%
Adoption	85	128	50.59%
Transfer to Partner	3	9	200.00%
Returned to Owner	11	4	-63.64%
SNR	44	75	70.45%
TNR	14	0	-100.00%
Foster	21	17	-19.05%
Other Outcomes	2	4	100.00%
Others	7	8	14.29%
Spay/Neuter	7	8	14.29%
Adoption	7	8	14.29%

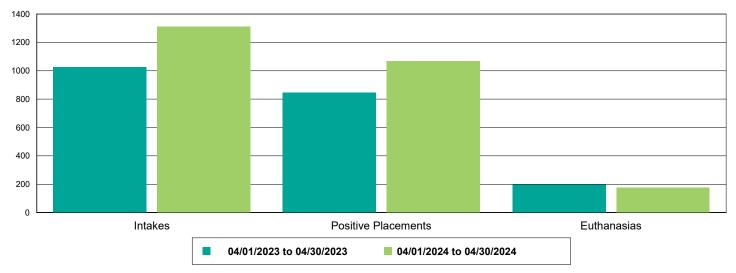


Public Services

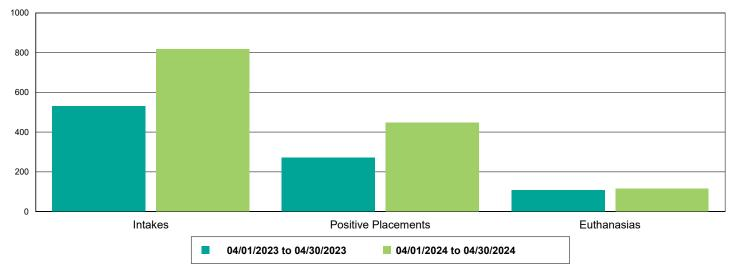
	04/01/23 to 04/30/23	04/01/24 to 04/30/24	Percent Change	
Dogs	440	831	88.86%	
Owner Requested Euthanasia	65	76	16.92%	
Public S/N Clinic - Microchips Implanted	0	3	300.00%	
Public S/N Clinic - Animals Vaccinated	0	3	300.00%	
Bordetella	0	3	300.00%	
DAPPv	0	3	300.00%	
Rabies	0	3	300.00%	
Vaccine Clinic - Animals Vaccinated	375	752	100.53%	
Bordetella	55	415	654.55%	
DAPPv	77	710	822.08%	
DEWORM	52	433	732.69%	
MICROCHIP	309	110	-64.40%	
Rabies	50	506	912.00%	
Cats	41	146	256.10%	
Owner Requested Euthanasia	11	15	36.36%	
Vaccine Clinic - Animals Vaccinated	30	131	336.67%	
DEWORM	7	81	1,057.14%	
FRCPC	11	122	1,009.09%	
MICROCHIP	22	24	9.09%	
Rabies	5	97	1,840.00%	
Others	1	1	0.00%	
Vaccine Clinic - Animals Vaccinated	0	1	100.00%	
Rabies	0	1	100.00%	



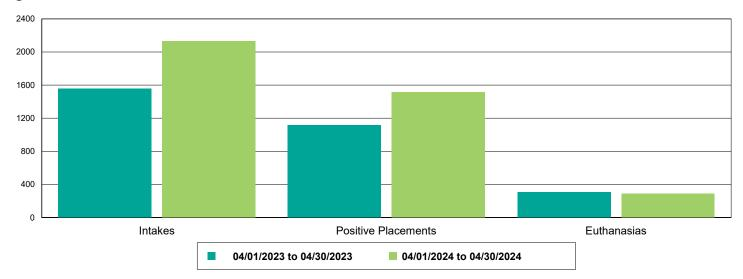
Dog Intakes, Positive Placements, and Euthanasias



Cat Intakes, Positive Placements, and Euthanasias

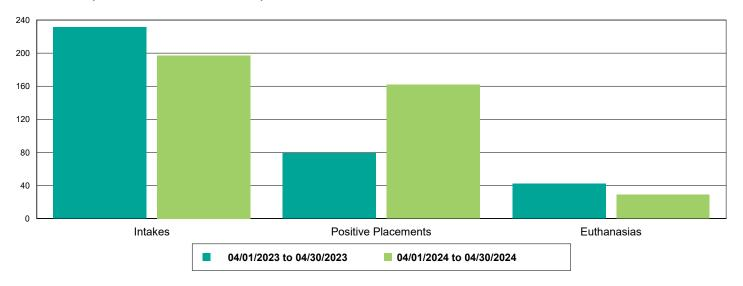


Dogs And Cats Intakes, Positive Placements, and Euthanasias





Other Intakes, Positive Placements, and Euthanasias





Live Release, Euthanasia, and Adoption Return Rates

	04/01/23 to 04/30/23	04/01/24 to 04/30/24	Percent Change
risdictions			
Total			_
Live Release Rate	75.71%	80.74%	6.64%
Euthanasia Rate	22.00%	15.41%	-29.98%
Adoption Return Rate	1.52%	4.41%	190.79%
Dogs and Cats			
Live Release Rate	76.79%	81.45%	6.07%
Euthanasia Rate	21.01%	15.65%	-25.52%
Adoption Return Rate	1.69%	4.94%	192.27%
Young (<= 5 mo)			
Live Release Rate	79.43%	74.13%	-6.67%
Euthanasia Rate	14.29%	15.12%	5.81%
Adoption Return Rate	0.00%	1.38%	137.93%
Adult (>= 6 mo)			
Live Release Rate	76.43%	83.11%	8.75%
Euthanasia Rate	21.93%	15.77%	-28.10%
Adoption Return Rate	2.07%	5.72%	175.97%
Dogs			
Live Release Rate	80.40%	85.22%	6.00%
Euthanasia Rate	18.84%	14.06%	-25.38%
Adoption Return Rate	2.30%	6.48%	182.44%
Young (<= 5 mo)			
Live Release Rate	96.00%	90.60%	-5.62%
Euthanasia Rate	4.00%	7.38%	84.56%
Adoption Return Rate	0.00%	2.63%	263.16%
Adult (>= 6 mo)			
Live Release Rate	79.20%	84.50%	6.69%
Euthanasia Rate	19.98%	14.96%	-25.13%
Adoption Return Rate	2.59%	7.06%	172.16%
Cats			
Live Release Rate	67.33%	73.68%	9.43%
Euthanasia Rate	26.68%	18.91%	-29.11%
Adoption Return Rate	0.00%	0.90%	89.69%
Young (<= 5 mo)			
Live Release Rate	67.00%	61.54%	-8.15%
Euthanasia Rate	22.00%	21.03%	-4.43%
Adoption Return Rate	0.00%	0.00%	0.00%
Adult (>= 6 mo)			
Live Release Rate	67.44%	79.42%	17.76%
Euthanasia Rate	28.24%	17.92%	-36.55%
Adoption Return Rate	0.00%	1.30%	129.87%



Others			
Live Release Rate	63.20%	74.65%	18.12%
Euthanasia Rate	33.60%	13.36%	-60.23%
Adoption Return Rate	0.00%	0.83%	83.33%
Young (<= 5 mo)			
Live Release Rate	100.00%	21.05%	-78.95%
Euthanasia Rate	0.00%	5.26%	526.32%
Adoption Return Rate	0.00%	0.00%	0.00%
Adult (>= 6 mo)			
Live Release Rate	61.67%	79.80%	29.40%
Euthanasia Rate	35.00%	14.14%	-59.60%
Adoption Return Rate	0.00%	0.85%	84.75%