

Intake Totals

	01/01/15 to 12/31/15	01/01/16 to 12/31/16	Percent Change
Jurisdictions	30,401	29,245	-3.80%
Dogs	16,627	17,024	2.39%
Picked up by Animal Control	9,210	9,708	5.41%
Stray Animals	6,635	6,744	1.64%
Owner Surrenders	665	669	0.60%
Confiscations	1,910	2,295	20.16%
Dropped off at The Animal Foundation	7,417	7,316	-1.36%
Stray Animals	4,726	4,941	4.55%
Owner Surrenders	2,085	1,772	-15.01%
Adoption Returns	552	585	5.98%
Born at TAF	54	18	-66.67%
Cats	11,623	8,683	-25.29%)
Picked up by Animal Control	7,067	4,146	-41.33%
Stray Animals	5,843	3,064	-47.56%
Owner Surrenders	420	287	-31.67%
Confiscations	804	795	-1.12%
Dropped off at The Animal Foundation	4,556	4,537	-0.42%
Stray Animals	3,418	3,485	1.96%
Owner Surrenders	916	923	0.76%
Adoption Returns	121	105	-13.22%
Born at TAF	101	24	-76.24%
Others	2,151	3,538	64.48%
Picked up by Animal Control	1,509	2,812	86.35%
Stray Animals	716	748	4.47%
Owner Surrenders	228	1,181	417.98%
Confiscations	564	883	56.56%
Born at TAF	1	0	-100.00%
Dropped off at The Animal Foundation	642	726	13.08%
Stray Animals	412	353	-14.32%
Owner Surrenders	173	137	-20.81%
Adoption Returns	13	12	-7.69%
Born at TAF	44	224	409.09%



Outcome Totals

	01/01/15 to 12/31/15	01/01/16 to 12/31/16	Percent Change
Jurisdictions	30,565	29,176	-4.54%
Dogs	16,780	16,949	1.01%
Adoption	7,604	7,295	-4.06%
Died	52	52	0.00%
Euthanasia	3,050	3,045	-0.16%
Missing/Escaped	14	15	7.14%
Returned to Owner	4,047	4,166	2.94%
Transfer	2,013	2,376	18.03%
Cats	11,643	8,759	-24.77%
Adoption	3,664	3,134	-14.47%
Died	111	89	-19.82%
Euthanasia	6,359	3,055	-51.96%
Missing/Escaped	19	9	-52.63%
Returned to Owner	530	364	-31.32%
RTF	251	308	22.71%
SNR	380	1,139	199.74%
Transfer	329	661	100.91%
Others	2,142	3,468	61.90%
Adoption	965	810	-16.06%
Died	94	132	40.43%
Euthanasia	756	2,003	164.95%
Missing/Escaped	20	21	5.00%
Returned to Owner	81	96	18.52%
RTF	3	0	-100.00%
Transfer	223	406	82.06%



Foster Statsistics

	01/01/15 to 12/31/15	01/01/16 to 12/31/16	Percent Change
urisdictions			
Total			
Animals Sent to Foster	1,554	1,569	0.97%
Animal Returned from Foster	1,610	1,507	-6.40%
Foster Parents	412	410	-0.49%
Avg. Time in Foster	34	32	-6.53%
Dogs			
Animals Sent to Foster	442	458	3.62%
Animal Returned from Foster	470	438	-6.81%
Foster Parents	199	214	7.54%
Avg. Time in Foster	36	27	-26.34%
Cats			
Animals Sent to Foster	1,038	936	-9.83%
Animal Returned from Foster	1,052	920	-12.55%
Foster Parents	236	215	-8.90%
Avg. Time in Foster	33	36	8.51%
Others			
Animals Sent to Foster	74	175	136.49%
Animal Returned from Foster	88	149	69.32%
Foster Parents	24	33	37.50%
Avg. Time in Foster	42	26	-38.01%



Shelter Surgery Totals

	01/01/15 to 12/31/15	01/01/16 to 12/31/16	Percent Change
Jurisdictions	12,216	13,077	6.58%
Dogs	8,446	8,206	-2.92%
Spay/Neuter	8,184	7,930	-3.20%
Adoption	5,614	5,324	-5.45%
Transfer to Partner	1,021	1,088	6.16%
Returned to Owner	1,315	1,333	1.35%
Other Outcomes	234	185	-26.49%
Other Surgery	262	276	5.07%
Adoption	153	147	-4.08%
Transfer to Partner	32	33	3.03%
Returned to Owner	11	5	-120.00%
Other Outcomes	66	91	27.47%
Cats	3,497	4,579	23.63%
Spay/Neuter	3,453	4,526	23.71%
Adoption	2,752	2,260	-21.77%
Transfer to Partner	104	117	11.11%
Returned to Owner	78	54	-44.44%
SNR	336	1,111	69.76%
TNR	19	847	97.76%
Other Outcomes	164	137	-19.71%
Other Surgery	44	53	16.98%
Adoption	21	22	4.55%
Transfer to Partner	1	0	-100.00%
SNR	1	2	50.00%
TNR	0	4	100.00%
Other Outcomes	21	25	16.00%
Others	273	292	6.51%
Spay/Neuter	271	291	6.87%
Adoption	242	249	2.81%
Transfer to Partner	20	22	9.09%
Other Outcomes	9	20	55.00%
Other Surgery	2	1	-100.00%
Adoption	1	1	0.00%
Other Outcomes	1	0	-100.00%

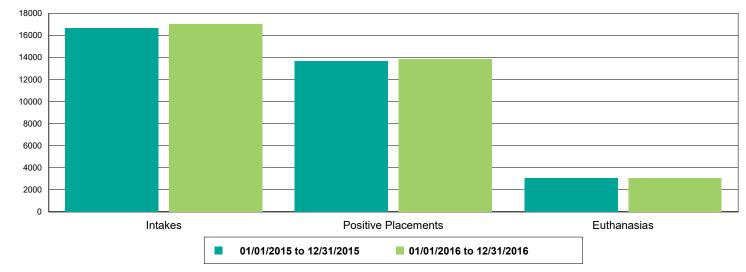


Public Services

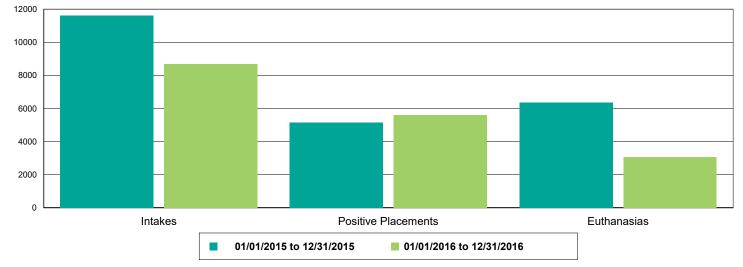
	01/01/15 to 12/31/15	01/01/16 to 12/31/16	Percent Change
ogs	14,752	14,539	-1.44%
Owner Requested Euthanasia	1,602	1,755	9.55%
Public S/N Clinic - Microchips Implanted	741	672	-9.31%
Public S/N Clinic - Surgeries	2,089	1,866	-10.67%
Public S/N Clinic - Animals Vaccinated	1,355	1,102	-18.67%
Bordetella	1,278	1,024	-19.87%
DAPPv	1,248	974	-21.96%
Deworming	140	116	-17.14%
FVRCP	0	1	100.00%
K9 H3N8	17	13	-23.53%
Rabies	991	837	-15.54%
Vaccine Clinic - Microchips Implanted	1,538	1,295	-15.80%
Vaccine Clinic - Animals Vaccinated	11,449	11,138	-2.72%
Bordetella	10,888	10,663	-2.07%
DAPPv	12,215	12,043	-1.41%
Deworming	5,930	6,168	4.01%
K9 H3N8	157	115	-26.75%
Parvo	904	637	-29.54%
Rabies	7,527	7,279	-3.29%
Cats	2,234	2,277	1.92%
Owner Requested Euthanasia	492	585	18.90%
Public S/N Clinic - Feline Testing - Cats Tested	22	12	-45.45%
Public S/N Clinic - Microchips Implanted	231	201	-12.99%
Public S/N Clinic - Surgeries	630	582	-7.62%
Public S/N Clinic - Animals Vaccinated	553	475	-14.10%
Deworming	50	42	-16.00%
FeLV	244	254	4.10%
FRCPC	0	56	5,600.00%
FVRCP	541	400	-26.06%
Rabies	486	437	-10.08%
Vaccine Clinic - Microchips Implanted	213	133	-37.56%
Vaccine Clinic - Animals Vaccinated	1,121	1,160	3.48%
Deworming	345	310	-10.14%
FeLV	430	482	12.09%
FRCPC	1,122	1,113	-0.80%
Rabies	761	814	6.96%
Others	32	39	21.88%
Owner Requested Euthanasia	32	38	18.75%
Vaccine Clinic - Animals Vaccinated	1	1	0.00%
Rabies	0	1	100.00%



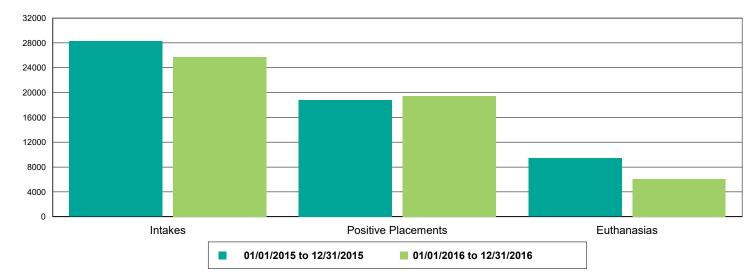
Dog Intakes, Positive Placements, and Euthanasias



Cat Intakes, Positive Placements, and Euthanasias

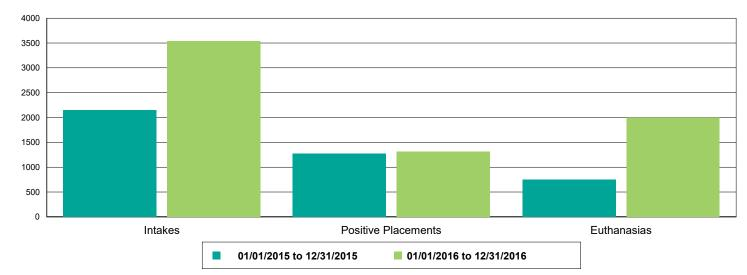








Other Intakes, Positive Placements, and Euthanasias





Live Release, Euthanasia, and Adoption Return Rates

	01/01/15 to 12/31/15	01/01/16 to 12/31/16	Percent Change
risdictions			
Total			
Live Release Rate	65.73%	71.14%	8.23%
Euthanasia Rate	33.26%	27.77%	-16.49%
Adoption Return Rate	5.61%	6.25%	11.40%
Dogs			
Live Release Rate	81.43%	81.64%	0.26%
Euthanasia Rate	18.18%	17.97%	-1.17%
Adoption Return Rate	7.26%	8.02%	10.50%
Young (<= 5 mo)			
Live Release Rate	88.60%	84.35%	-4.79%
Euthanasia Rate	10.39%	14.39%	38.51%
	3.52%	3.48%	-1.27%
Adoption Return Rate	3.3270	3.4070	-1.2770
Adult (>= 6 mo)			
Live Release Rate	80.78%	81.40%	0.77%
Euthanasia Rate	18.88%	18.28%	-3.20%
Adoption Return Rate	7.78%	8.61%	10.58%
Cats			
Live Release Rate	44.27%	64.00%	44.58%
Euthanasia Rate	54.62%	34.88%	-36.14%
Adoption Return Rate	3.30%	3.35%	1.45%
Young (<= 5 mo)			
Live Release Rate	55.01%	62.68%	13.93%
Euthanasia Rate	42.52%	35.20%	-17.23%
Adoption Return Rate	1.94%	1.84%	-5.20%
Adult (>= 6 mo)	20,200/	C4 000/	C4 070/
Live Release Rate	<u> </u>	<u>64.80%</u> 34.69%	<u>64.97%</u> -42.41%
Euthanasia Rate	4.79%	4.89%	2.06%
Adoption Return Rate	4.7970	4.09%	2.00%
Others			
Live Release Rate	59.38%	37.83%	-36.29%
Euthanasia Rate	35.29%	57.76%	63.64%
Adoption Return Rate	1.35%	1.48%	9.97%
Young (<= 5 mo)			
Live Release Rate	55.21%	25.56%	-53.71%
Euthanasia Rate	30.73%	68.61%	123.28%
Adoption Return Rate	1.25%	1.14%	-9.09%
Adult (>= 6 mo)			
	59.79%	40.31%	-32.58%
Livo Poloaso Poto			
Live Release Rate Euthanasia Rate	35.74%	55.56%	55.45%