

Intake Totals

	01/01/16 to 12/31/16	01/01/17 to 12/31/17	Percent Change
urisdictions	29,244	30,503	4.31%
Dogs	17,025	16,758	-1.57%
Picked up by Animal Control	9,708	9,827	1.23%
Stray Animals	6,744	6,667	-1.14%
Owner Surrenders	669	696	4.04%
Confiscations	2,295	2,464	7.36%
Dropped off at The Animal Foundation	7,317	6,931	-5.28%
Stray Animals	4,942	5,353	8.32%
Owner Surrenders	1,772	1,075	-39.33%
Adoption Returns	585	490	-16.24%
Born at TAF	18	13	-27.78%
Cats	8,681	7,490	-13.72%
Picked up by Animal Control	4,145	3,137	-24.32%
Stray Animals	3,064	2,128	-30.55%
Owner Surrenders	287	290	1.05%
Confiscations	794	712	-10.33%
Born at TAF	0	7	700.00%
Dropped off at The Animal Foundation	4,536	4,353	-4.03%
Stray Animals	3,484	3,668	5.28%
Owner Surrenders	923	543	-41.17%
Adoption Returns	105	96	-8.57%
Born at TAF	24	46	91.67%
Others	3,538	6,255	76.79%
Picked up by Animal Control	2,812	5,733	103.88%
Stray Animals	748	696	-6.95%
Owner Surrenders	1,181	524	-55.63%
Confiscations	883	4,513	411.10%
Dropped off at The Animal Foundation	726	522	-28.10%
Stray Animals	353	402	13.88%
Owner Surrenders	137	77	-43.80%
Adoption Returns	12	15	25.00%
Born at TAF	224	28	-87.50%



Outcome Totals

	01/01/16 to 12/31/16	01/01/17 to 12/31/17	Percent Change
urisdictions	29,184	30,277	3.75%
Dogs	16,954	16,533	-2.48%
Adoption	7,295	6,827	-6.42%
Died	52	31	-40.38%
Euthanasia	3,047	2,070	-32.06%
Missing/Escaped	17	8	-52.94%
Returned to Owner	4,166	4,387	5.30%
Transfer	2,377	3,210	35.04%
Cats	8,760	7,475	-14.67%
Adoption	3,134	3,062	-2.30%
Died	89	95	6.74%
Euthanasia	3,055	1,918	-37.22%
Missing/Escaped	9	37	311.11%
Returned to Owner	365	314	-13.97%
RTF	308	282	-8.44%
SNR	1,139	1,070	-6.06%
Transfer	661	697	5.45%
Others	3,470	6,269	80.66%
Adoption	812	1,092	34.48%
Died	132	99	-25.00%
Euthanasia	2,003	781	-61.01%
Missing/Escaped	21	8	-61.90%
Returned to Owner	96	4,068	4,137.50%
RTF	0	3	300.00%
Transfer	406	218	-46.31%



Foster Statsistics

	01/01/16 to 12/31/16	01/01/17 to 12/31/17	Percent Change
ırisdictions			
Total			
Animals Sent to Foster	1,569	1,672	6.56%
Animal Returned from Foster	1,508	1,648	9.28%
Foster Parents	409	418	2.20%
Avg. Time in Foster	32	35	10.14%
Dogs			
Animals Sent to Foster	457	459	0.44%
Animal Returned from Foster	439	433	-1.37%
Foster Parents	213	189	-11.27%
Avg. Time in Foster	27	27	0.59%
Cats			
Animals Sent to Foster	937	1,109	18.36%
Animal Returned from Foster	920	1,097	19.24%
Foster Parents	215	258	20.00%
Avg. Time in Foster	36	36	0.94%
Others			
Animals Sent to Foster	175	104	-40.57%
Animal Returned from Foster	149	118	-20.81%
Foster Parents	33	32	-3.03%
Avg. Time in Foster	26	60	133.88%



Shelter Surgery Totals

	01/01/16 to 12/31/16	01/01/17 to 12/31/17	Percent Change
lurisdictions	13,076	15,106	13.44%
Dogs	8,205	8,204	-0.01%
Spay/Neuter	7,928	7,952	0.30%
Adoption	5,326	4,932	-7.99%
Transfer to Partner	1,088	1,411	22.89%
Returned to Owner	1,331	1,450	8.21%
Other Outcomes	183	159	-15.09%
Other Surgery	277	252	-9.92%
Adoption	150	145	-3.45%
Transfer to Partner	33	44	25.00%
Returned to Owner	5	14	64.29%
Other Outcomes	89	49	-81.63%
Cats	4,579	6,553	30.12%
Spay/Neuter	4,526	6,497	30.34%
Adoption	2,260	2,278	0.79%
Transfer to Partner	117	178	34.27%
Returned to Owner	54	60	10.00%
SNR	1,110	1,068	-3.93%
TNR	849	2,835	70.05%
Other Outcomes	136	78	-74.36%
Other Surgery	53	56	5.36%
Adoption	22	28	21.43%
Transfer to Partner	0	2	100.00%
SNR	2	4	50.00%
TNR	4	11	63.64%
Other Outcomes	25	11	-127.27%
Others	292	349	16.33%
Spay/Neuter	291	348	16.38%
Adoption	256	282	9.22%
Transfer to Partner	22	27	18.52%
Returned to Owner	0	4	100.00%
Other Outcomes	13	35	62.86%
Other Surgery	1	1	0.00%
Adoption	1	1	0.00%



Public Services

	01/01/16 to 12/31/16	01/01/17 to 12/31/17	Percent Change	
Dogs	14,540	15,412	6.00%	
Owner Requested Euthanasia	1,756	1,822	3.76%	
Public S/N Clinic - Microchips Implanted	672	1,065	58.48%	
Public S/N Clinic - Surgeries	1,865	2,260	21.18%	
Public S/N Clinic - Animals Vaccinated	1,102	1,420	28.86%	
Bordetella	1,027	1,338	30.28%	
DAPPv	977	1,305	33.57%	
Deworming	116	229	97.41%	
K9 H3N8	13	0	-100.00%	
Rabies	836	1,162	39.00%	
Vaccine Clinic - Microchips Implanted	1,296	1,506	16.20%	
Vaccine Clinic - Animals Vaccinated	11,139	11,727	5.28%	
Bordetella	10,665	11,104	4.12%	
DAPPv	12,045	13,143	9.12%	
Deworming	6,166	6,844	11.00%	
K9 H3N8	115	1	-99.13%	
Parvo	637	1	-99.84%	
Rabies	7,277	7,746	6.44%	
Cats	2,279	2,616	14.79%	
Owner Requested Euthanasia	585	586	0.17%	
Public S/N Clinic - Feline Testing - Cats Tested	12	19	58.33%	
Public S/N Clinic - Microchips Implanted	201	314	56.22%	
Public S/N Clinic - Surgeries	583	788	35.16%	
Public S/N Clinic - Animals Vaccinated	476	646	35.71%	
Deworming	42	87	107.14%	
FeLV	254	204	-19.69%	
FRCPC	57	626	998.25%	
FVRCP	400	0	-100.00%	
Rabies	438	600	36.99%	
Vaccine Clinic - Microchips Implanted	133	170	27.82%	
Vaccine Clinic - Animals Vaccinated	1,161	1,305	12.40%	
Deworming	310	435	40.32%	
FeLV	484	391	-19.21%	
FRCPC	1,113	1,248	12.13%	
Rabies	814	927	13.88%	
Others	40	32	-20.00%	
Owner Requested Euthanasia	38	31	-18.42%	
Public S/N Clinic - Animals Vaccinated	1	1	0.00%	
Rabies	4	0	-100.00%	
Vaccine Clinic - Microchips Implanted	1	1	0.00%	
Vaccine Clinic - Animals Vaccinated	2	1	-50.00%	
Deworming	2	0	-100.00%	
_	32	18	-43.75%	

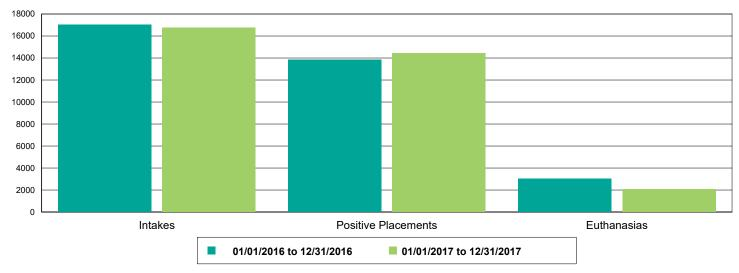


Current Inventory as of 01/23/2018 19:15

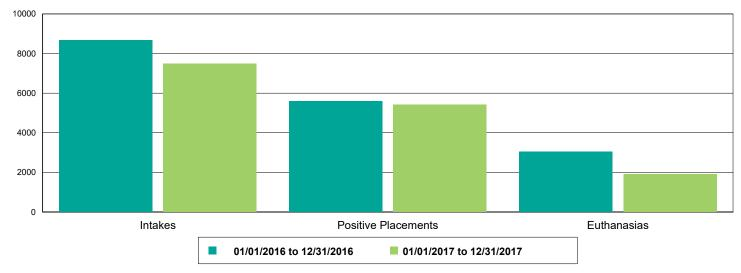
All Jurisdictions	1,004
Cats	204
BUNGALOWS	30
EAC	2
FOSTER	50
LIED	91
OFFSITE	7
TENT	<u>24</u>
Dogs	488
BUNGALOWS	188
EAC	2
FOSTER	<u>57</u>
LIED	211
OFFSITE	18
wvc	<u>12</u>
Others	312
BUNGALOWS	110
EAC	6
FOSTER	
LIED	<u> </u>
OFFSITE	33
TENT	18



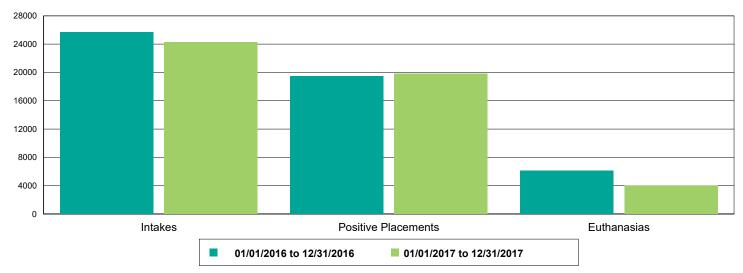
Dog Intakes, Positive Placements, and Euthanasias



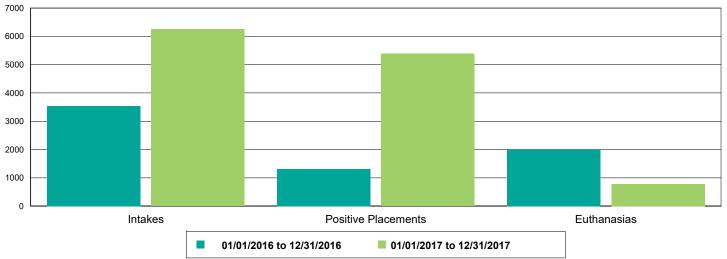
Cat Intakes, Positive Placements, and Euthanasias



Dogs And Cats Intakes, Positive Placements, and Euthanasias









Live Release, Euthanasia, and Adoption Return Rates

	01/01/16 to 12/31/16	01/01/17 to 12/31/17	Percent Change
ırisdictions			
Total			
Live Release Rate	71.13%	83.33%	17.15%
Euthanasia Rate	27.77%	15.75%	-43.28%
Adoption Return Rate	6.24%	5.47%	-12.36%
Dogs			
Live Release Rate	81.62%	87.25%	6.89%
Euthanasia Rate	17.97%	12.52%	-30.35%
Adoption Return Rate	8.02%	7.18%	-10.50%
Young (<= 5 mo)			
Live Release Rate	84.42%	90.48%	7.18%
Euthanasia Rate	14.33%	8.51%	-40.58%
Adoption Return Rate	3.46%	2.51%	-27.56%
Adult (>= 6 mo)			
Live Release Rate	81.38%	86.99%	6.90%
Euthanasia Rate	18.29%	12.83%	-29.85%
Adoption Return Rate	8.61%	7.76%	-9.87%
Cats			
Live Release Rate	64.01%	72.57%	13.37%
Euthanasia Rate	34.87%	25.67%	-26.40%
Adoption Return Rate	3.35%	3.14%	-6.42%
Young (<= 5 mo)			
Live Release Rate	62.68%	76.53%	22.10%
Euthanasia Rate	35.20%	20.09%	-42.92%
Adoption Return Rate	1.84%	1.44%	-21.61%
Adult (>= 6 mo)			
Live Release Rate	64.81%	70.29%	8.46%
Euthanasia Rate	34.68%	28.87%	-16.77%
Adoption Return Rate	4.89%	5.16%	5.61%
Others			
Live Release Rate	37.87%	85.84%	126.67%
Euthanasia Rate	57.72%	12.46%	-78.42%
Adoption Return Rate	1.48%	1.37%	-7.05%
Young (<= 5 mo)			
Live Release Rate	25.68%	62.13%	141.90%
Euthanasia Rate	68.49%	21.69%	-68.33%
Adoption Return Rate	1.12%	1.39%	23.61%
Adult (>= 6 mo)			
Live Release Rate	40.33%	86.91%	115.48%
Euthanasia Rate	55.54%	12.04%	-78.32%
Adoption Return Rate	1.52%	1.37%	-9.87%