

### Intake Totals

|                                      | 02/01/23 to 02/28/23 | 02/01/24 to 02/29/24 | Percent Change |
|--------------------------------------|----------------------|----------------------|----------------|
| urisdictions                         | 1,443                | 1,639                | 13.58%         |
| Dogs                                 | 941                  | 1,011                | 7.44%          |
| Picked up by Animal Control          | 758                  | 750                  | -1.06%         |
| Stray Animals                        | 507                  | 445                  | -12.23%        |
| Owner Surrenders                     | 90                   | 92                   | 2.22%          |
| Confiscations                        | 161                  | 213                  | 32.30%         |
| Dropped off at The Animal Foundation | 183                  | 261                  | 42.62%         |
| Stray Animals                        | 112                  | 167                  | 49.11%         |
| Owner Surrenders                     | 51                   | 68                   | 33.33%         |
| Adoption Returns                     | 20                   | 21                   | 5.00%          |
| Born at TAF                          | 0                    | 5                    | 500.00%        |
| Cats                                 | 386                  | 539                  | 39.64%         |
| Picked up by Animal Control          | 291                  | 351                  | 20.62%         |
| Stray Animals                        | 155                  | 169                  | 9.03%          |
| Owner Surrenders                     | 18                   | 116                  | 544.44%        |
| Confiscations                        | 118                  | 66                   | -44.07%        |
| Dropped off at The Animal Foundation | 95                   | 188                  | 97.89%         |
| Stray Animals                        | 76                   | 130                  | 71.05%         |
| Owner Surrenders                     | 17                   | 40                   | 135.29%        |
| Adoption Returns                     | 2                    | 1                    | -50.00%        |
| Born at TAF                          | 0                    | 17                   | 1,700.00%      |
| Others                               | 116                  | 89                   | -23.28%        |
| Picked up by Animal Control          | 99                   | 46                   | -53.54%        |
| Stray Animals                        | 42                   | 23                   | -45.24%        |
| Owner Surrenders                     | 6                    | 1                    | -83.33%        |
| Confiscations                        | 51                   | 22                   | -56.86%        |
| Dropped off at The Animal Foundation | 17                   | 43                   | 152.94%        |
| Stray Animals                        | 11                   | 17                   | 54.55%         |
| Owner Surrenders                     | 6                    | 26                   | 333.33%        |



### **Outcome Totals**

|                   | 02/01/23 to 02/28/23 | 02/01/24 to 02/29/24 | Percent Change |
|-------------------|----------------------|----------------------|----------------|
| Jurisdictions     | 1,395                | 1,433                | 2.72%          |
| Dogs              | 932                  | 884                  | -5.15%         |
| Adoption          | 359                  | 292                  | -18.66%        |
| Died              | 2                    | 4                    | 100.00%        |
| Euthanasia        | 160                  | 136                  | -15.00%        |
| Missing/Escaped   | 2                    | 4                    | 100.00%        |
| Returned to Owner | 266                  | 302                  | 13.53%         |
| Transfer          | 143                  | 146                  | 2.10%          |
| Cats              | 346                  | 462                  | 33.53%         |
| Adoption          | 146                  | 124                  | -15.07%        |
| Died              | 12                   | 13                   | 8.33%          |
| Euthanasia        | 54                   | 92                   | 70.37%         |
| Missing/Escaped   | 2                    | 2                    | 0.00%          |
| Returned to Owner | 19                   | 30                   | 57.89%         |
| RTF               | 14                   | 20                   | 42.86%         |
| SNR               | 67                   | 110                  | 64.18%         |
| Transfer          | 32                   | 71                   | 121.88%        |
| Others            | 117                  | 87                   | -25.64%        |
| Adoption          | 55                   | 47                   | -14.55%        |
| Died              | 3                    | 2                    | -33.33%        |
| Euthanasia        | 16                   | 19                   | 18.75%         |
| Missing/Escaped   | 0                    | 1                    | 100.00%        |
| Returned to Owner | 38                   | 4                    | -89.47%        |
| Transfer          | 5                    | 14                   | 180.00%        |



#### Foster Statistics

|                             | 02/01/23 to 02/28/23 | 02/01/24 to 02/29/24 | Percent Change |
|-----------------------------|----------------------|----------------------|----------------|
| risdictions                 |                      |                      |                |
| Total                       |                      |                      |                |
| Animals Sent to Foster      | 116                  | 403                  | 247.41%        |
| Animal Returned from Foster | 103                  | 125                  | 21.36%         |
| Foster Parents              | 65                   | 374                  | 475.38%        |
| Avg. Time in Foster         | 70                   | 99                   | 40.70%         |
| Dogs                        |                      |                      |                |
| Animals Sent to Foster      | 68                   | 303                  | 345.59%        |
| Animal Returned from Foster | 54                   | 70                   | 29.63%         |
| Foster Parents              | 49                   | 289                  | 489.80%        |
| Avg. Time in Foster         | 44                   | 95                   | 113.84%        |
| Cats                        |                      |                      |                |
| Animals Sent to Foster      | 48                   | 100                  | 108.33%        |
| Animal Returned from Foster | 42                   | 54                   | 28.57%         |
| Foster Parents              | 18                   | 85                   | 372.22%        |
| Avg. Time in Foster         | 82                   | 106                  | 28.85%         |
| Others                      |                      |                      |                |
| Animals Sent to Foster      | 0                    | 0                    | 0.00%          |
| Animal Returned from Foster | 7                    | 1                    | -85.71%        |
| Foster Parents              | 0                    | 0                    | 0.00%          |
| Avg. Time in Foster         | 200                  | 14                   | -92.98%        |



### **Shelter Surgery Totals**

|                     | 2/1/2023 to 2/28/2023 | 2/1/2024 to 2/29/2024 | Percent Change |
|---------------------|-----------------------|-----------------------|----------------|
| All Jurisdictions   | 664                   | 685                   | 3.16%          |
| Dogs                | 450                   | 395                   | -12.22%        |
| Spay/Neuter         | 449                   | 395                   | -12.03%        |
| Adoption            | 246                   | 171                   | -30.49%        |
| Transfer to Partner | 46                    | 42                    | -8.70%         |
| Returned to Owner   | 122                   | 121                   | -0.82%         |
| Foster              | 21                    | 52                    | 147.62%        |
| Other Outcomes      | 14                    | 9                     | -35.71%        |
| Other Surgery       | 1                     | 0                     | -100.00%       |
| Adoption            | 1                     | 0                     | -100.00%       |
| Cats                | 206                   | 281                   | 36.41%         |
| Spay/Neuter         | 206                   | 281                   | 36.41%         |
| Adoption            | 95                    | 65                    | -31.58%        |
| Transfer to Partner | 6                     | 23                    | 283.33%        |
| Returned to Owner   | 4                     | 12                    | 200.00%        |
| SNR                 | 50                    | 86                    | 72.00%         |
| TNR                 | 25                    | 15                    | -40.00%        |
| Foster              | 22                    | 76                    | 245.45%        |
| Other Outcomes      | 4                     | 4                     | 0.00%          |
| Others              | 8                     | 9                     | 12.50%         |
| Spay/Neuter         | 8                     | 9                     | 12.50%         |
| Adoption            | 6                     | 5                     | -16.67%        |
| Transfer to Partner | 1                     | 4                     | 300.00%        |
| Foster              | 1                     | 0                     | -100.00%       |

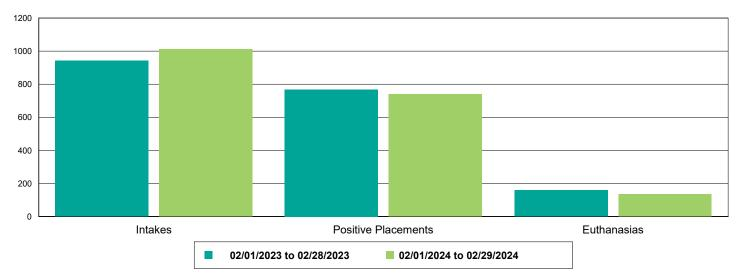


### **Public Services**

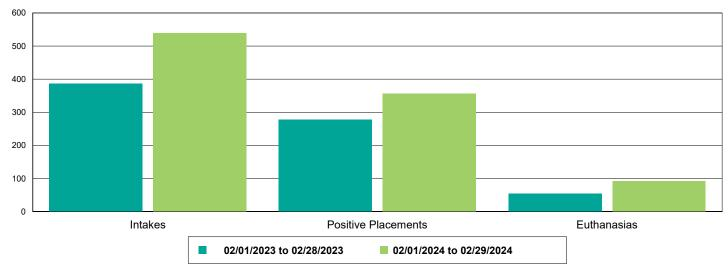
|  | 02/01/23 to 02/28/23 | 02/01/24 to 02/29/24 | Percent Change |  |
|--|----------------------|----------------------|----------------|--|
| Dogs                                     | 133                  | 664                  | 399.25%        |  |
| Owner Requested Euthanasia               | 61                   | 62                   | 1.64%          |  |
| Public S/N Clinic - Microchips Implanted | 1                    | 0                    | -100.00%       |  |
| Public S/N Clinic - Surgeries            | 2                    | 0                    | -100.00%       |  |
| Public S/N Clinic - Animals Vaccinated   | 1                    | 0                    | -100.00%       |  |
| Bordetella                               | 1                    | 0                    | -100.00%       |  |
| DAPPv                                    | 1                    | 0                    | -100.00%       |  |
| Rabies                                   | 1                    | 0                    | -100.00%       |  |
| Vaccine Clinic - Animals Vaccinated      | 70                   | 602                  | 760.00%        |  |
| Bordetella                               | 42                   | 354                  | 742.86%        |  |
| DAPPv                                    | 66                   | 547                  | 728.79%        |  |
| DEWORM                                   | 33                   | 372                  | 1,027.27%      |  |
| MICROCHIP                                | 12                   | 92                   | 666.67%        |  |
| Rabies                                   | 42                   | 394                  | 838.10%        |  |
| Cats                                     | 22                   | 150                  | 581.82%        |  |
| Owner Requested Euthanasia               | 13                   | 20                   | 53.85%         |  |
| Vaccine Clinic - Animals Vaccinated      | 9                    | 130                  | 1,344.44%      |  |
| DEWORM                                   | 3                    | 85                   | 2,733.33%      |  |
| FeLV                                     | 0                    | 1                    | 100.00%        |  |
| FRCPC                                    | 9                    | 123                  | 1,266.67%      |  |
| MICROCHIP                                | 0                    | 18                   | 1,800.00%      |  |
| Rabies                                   | 7                    | 96                   | 1,271.43%      |  |
| Others                                   | 1                    | 1                    | 0.00%          |  |
| Owner Requested Euthanasia               | 0                    | 1                    | 100.00%        |  |



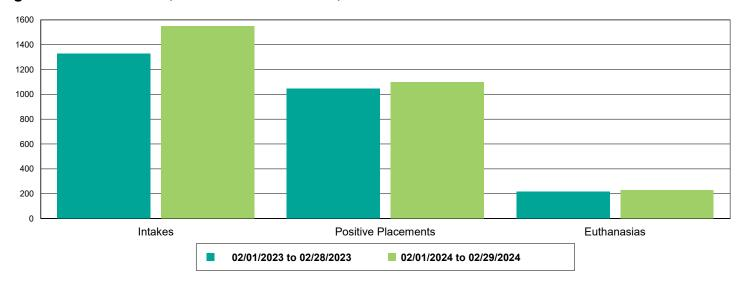
### Dog Intakes, Positive Placements, and Euthanasias



### Cat Intakes, Positive Placements, and Euthanasias

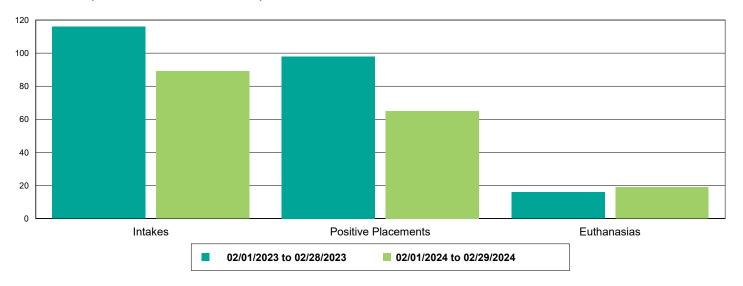


### Dogs And Cats Intakes, Positive Placements, and Euthanasias





### Other Intakes, Positive Placements, and Euthanasias





### Live Release, Euthanasia, and Adoption Return Rates

|                      | 02/01/23 to 02/28/23 | 02/01/24 to 02/29/24 | Percent Change |
|----------------------|----------------------|----------------------|----------------|
| risdictions          |                      |                      |                |
| Total                |                      |                      |                |
| Live Release Rate    | 82.01%               | 80.95%               | -1.29%         |
| Euthanasia Rate      | 16.49%               | 17.24%               | 4.54%          |
| Adoption Return Rate | 3.93%                | 4.75%                | 20.95%         |
| Dogs and Cats        |                      |                      |                |
| Live Release Rate    | 81.85%               | 81.35%               | -0.60%         |
| Euthanasia Rate      | 16.74%               | 16.94%               | 1.16%          |
| Adoption Return Rate | 4.36%                | 5.29%                | 21.39%         |
| Young (<= 5 mo)      |                      |                      |                |
| Live Release Rate    | 86.29%               | 89.21%               | 3.38%          |
| Euthanasia Rate      | 6.45%                | 7.19%                | 11.51%         |
| Adoption Return Rate | 0.00%                | 0.00%                | 0.00%          |
| Adult (>= 6 mo)      |                      |                      |                |
| Live Release Rate    | 81.37%               | 80.45%               | -1.13%         |
| Euthanasia Rate      | 17.85%               | 18.06%               | 1.18%          |
| Adoption Return Rate | 4.98%                | 6.09%                | 22.44%         |
| Dogs                 |                      |                      |                |
| Live Release Rate    | 82.40%               | 83.71%               | 1.59%          |
| Euthanasia Rate      | 17.17%               | 15.38%               | -10.38%        |
| Adoption Return Rate | 5.57%                | 7.19%                | 29.09%         |
| Young (<= 5 mo)      |                      |                      |                |
| Live Release Rate    | 98.11%               | 96.77%               | -1.36%         |
| Euthanasia Rate      | 1.89%                | 3.23%                | 70.97%         |
| Adoption Return Rate | 0.00%                | 0.00%                | 0.00%          |
| Adult (>= 6 mo)      |                      |                      |                |
| Live Release Rate    | 81.46%               | 82.73%               | 1.56%          |
| Euthanasia Rate      | 18.09%               | 16.30%               | -9.88%         |
| Adoption Return Rate | 5.97%                | 7.84%                | 31.25%         |
| Cats                 |                      |                      |                |
| Live Release Rate    | 80.35%               | 76.84%               | -4.36%         |
| Euthanasia Rate      | 15.61%               | 19.91%               | 27.59%         |
| Adoption Return Rate | 1.37%                | 0.81%                | -41.13%        |
| Young (<= 5 mo)      |                      |                      |                |
| Live Release Rate    | 77.46%               | 83.12%               | 7.30%          |
| Euthanasia Rate      | 9.86%                | 10.39%               | 5.38%          |
| Adoption Return Rate | 0.00%                | 0.00%                | 0.00%          |
| Adult (>= 6 mo)      |                      |                      |                |
| Live Release Rate    | 81.09%               | 75.58%               | -6.79%         |
| Euthanasia Rate      | 17.09%               | 21.82%               | 27.66%         |
| Adoption Return Rate | 1.87%                | 1.08%                | -42.47%        |
|                      |                      |                      |                |



| Others               |         |         |         |
|----------------------|---------|---------|---------|
| Live Release Rate    | 83.76%  | 74.71%  | -10.80% |
| Euthanasia Rate      | 13.68%  | 21.84%  | 59.70%  |
| Adoption Return Rate | 0.00%   | 0.00%   | 0.00%   |
| Young (<= 5 mo)      |         |         |         |
| Live Release Rate    | 100.00% | 100.00% | 0.00%   |
| Euthanasia Rate      | 0.00%   | 0.00%   | 0.00%   |
| Adoption Return Rate | 0.00%   | 0.00%   | 0.00%   |
| Adult (>= 6 mo)      |         |         |         |
| Live Release Rate    | 83.62%  | 71.79%  | -14.14% |
| Euthanasia Rate      | 13.79%  | 24.36%  | 76.60%  |
| Adoption Return Rate | 0.00%   | 0.00%   | 0.00%   |