

#### Intake Totals

	02/01/21 to 02/28/21	02/01/22 to 02/28/22	Percent Change
Jurisdictions	1,286	1,576	22.55%
Dogs	833	1,017	22.09%
Picked up by Animal Control	454	624	37.44%
Stray Animals	296	396	33.78%
Owner Surrenders	28	44	57.14%
Confiscations	130	184	41.54%
Dropped off at The Animal Foundation	379	393	3.69%
Stray Animals	284	303	6.69%
Owner Surrenders	60	64	6.67%
Adoption Returns	35	26	-25.71%
Cats	359	358	-0.28%
Picked up by Animal Control	186	187	0.54%
Stray Animals	109	124	13.76%
Owner Surrenders	13	7	-46.15%
Confiscations	64	56	-12.50%
Dropped off at The Animal Foundation	173	171	-1.16%
Stray Animals	117	144	23.08%
Owner Surrenders	35	25	-28.57%
Adoption Returns	14	2	-85.71%
Born at TAF	7	0	-100.00%
Others	94	201	113.83%
Picked up by Animal Control	64	111	73.44%
Stray Animals	35	75	114.29%
Owner Surrenders	4	14	250.00%
Confiscations	25	22	-12.00%
Dropped off at The Animal Foundation	30	90	200.00%
Stray Animals	20	51	155.00%
Owner Surrenders	9	8	-11.11%
Adoption Returns	1	4	300.00%
Born at TAF	0	27	2,700.00%



#### **Outcome Totals**

	02/01/21 to 02/28/21	02/01/22 to 02/28/22	Percent Change
urisdictions	1,557	1,801	15.67%
Dogs	852	1,040	22.07%
Adoption	382	464	21.47%
Died	3	5	66.67%
Euthanasia	67	107	59.70%
Missing/Escaped	0	10	1,000.00%
Returned to Owner	299	309	3.34%
Transfer	101	145	43.56%
Cats	345	529	53.33%
Adoption	160	276	72.50%
Died	5	7	40.00%
Euthanasia	49	53	8.16%
Missing/Escaped	0	2	200.00%
Returned to Owner	28	36	28.57%
RTF	20	24	20.00%
SNR	51	90	76.47%
Transfer	32	41	28.13%
Others	360	232	-35.56%
Adoption	46	153	232.61%
Died	3	6	100.00%
Euthanasia	302	35	-88.41%
Missing/Escaped	1	3	200.00%
Returned to Owner	4	8	100.00%
RTF	2	0	-100.00%
Transfer	2	27	1,250.00%



#### **Foster Statistics**

	02/01/21 to 02/28/21	02/01/22 to 02/28/22	Percent Change
risdictions			
Total			
Animals Sent to Foster	106	117	10.38%
Animal Returned from Foster	106	149	40.57%
Foster Parents	62	60	-3.23%
Avg. Time in Foster	30	105	253.22%
Dogs			
Animals Sent to Foster	34	47	38.24%
Animal Returned from Foster	53	45	-15.09%
Foster Parents	27	38	40.74%
Avg. Time in Foster	29	39	33.97%
Cats			
Animals Sent to Foster	68	28	-58.82%
Animal Returned from Foster	52	94	80.77%
Foster Parents	31	13	-58.06%
Avg. Time in Foster	31	146	368.51%
Others			
Animals Sent to Foster	4	42	950.00%
Animal Returned from Foster	1	10	900.00%
Foster Parents	4	10	150.00%
Avg. Time in Foster	3	18	538.21%

#### Foster to Adopt Statistics

	02/01/21 to 02/28/21	02/01/22 to 02/28/22	Percent Change
urisdictions			
Total			
Animals Sent to Foster to Adopt	38	220	478.95%
Animal Returned from Foster to Adopt	38	398	947.37%
Foster to Adopt Parents	38	213	460.53%
Avg. Time in Foster to Adopt	10	90	802.46%
Dogs			
Animals Sent to Foster to Adopt	34	173	408.82%
Animal Returned from Foster to Adopt	33	270	718.18%
Foster to Adopt Parents	34	171	402.94%
Avg. Time in Foster to Adopt	9	88	828.18%
Cats			
Animals Sent to Foster to Adopt	4	40	900.00%
Animal Returned from Foster to Adopt	5	122	2,340.00%
Foster to Adopt Parents	4	35	775.00%
Avg. Time in Foster to Adopt	13	91	585.13%
Others			
Animals Sent to Foster to Adopt	0	7	700.00%
Animal Returned from Foster to Adopt	0	5	500.00%
Foster to Adopt Parents	0	7	700.00%
Avg. Time in Foster to Adopt	0	169	16,902.78%



### **Shelter Surgery Totals**

2/1/2021 to 2/28/2021	2/1/2022 to 2/28/2022	Percent Change
765	464	-39.35%
441	301	-31.75%
439	301	-31.44%
231	112	-51.52%
44	33	-25.00%
122	120	-1.64%
39	20	-48.72%
3	16	433.33%
2	0	-100.00%
2	0	-100.00%
316	129	-59.18%
316	129	-59.18%
94	21	-77.66%
22	3	-86.36%
8	7	-12.50%
50	88	76.00%
130	5	-96.15%
11	1	-90.91%
1	4	300.00%
8	34	325.00%
8	34	325.00%
8	30	275.00%
0	3	300.00%
0	1	100.00%
	765  441  439  231  44  122  39  3  2  2  316  316  94  22  8  50  130  11  1  8  8  8  0	765     464       441     301       439     301       231     112       44     33       122     120       39     20       3     16       2     0       2     0       316     129       94     21       22     3       8     7       50     88       130     5       11     1       4     4       8     34       8     34       8     30       0     3

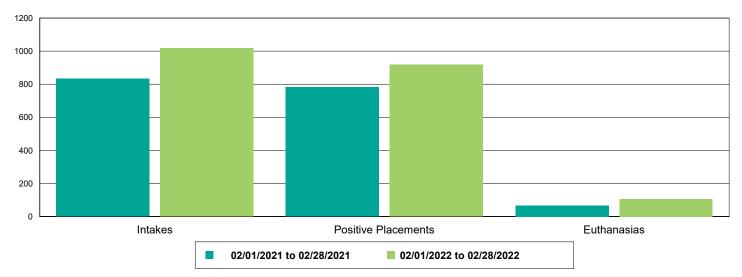


#### **Public Services**

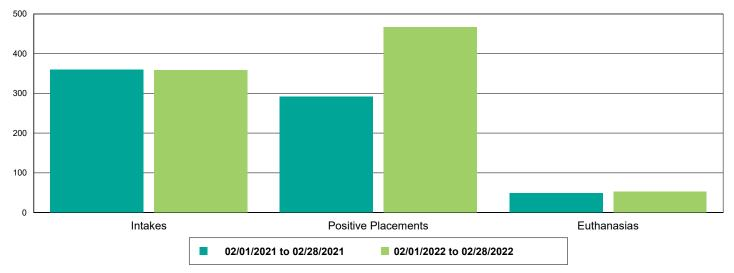
	02/01/21 to 02/28/21	02/01/22 to 02/28/22	Percent Change	
Dogs	1,335	7	-99.48%	
Owner Requested Euthanasia	164	6	-96.34%	
Public S/N Clinic - Microchips Implanted	40	0	-100.00%	
Public S/N Clinic - Surgeries	154	0	-100.00%	
Public S/N Clinic - Animals Vaccinated	102	0	-100.00%	
Bordetella	93	0	-100.00%	
DAPPv	99	0	-100.00%	
Deworming	6	0	-100.00%	
Rabies	78	0	-100.00%	
Vaccine Clinic - Microchips Implanted	127	0	-100.00%	
Vaccine Clinic - Animals Vaccinated	1,003	1	-99.90%	
Bordetella	487	1	-99.79%	
DAPPv	927	1	-99.89%	
Deworming	580	0	-100.00%	
K9 FLU BIVALENT	14	0	-100.00%	
Rabies	603	1	-99.83%	
Cats	327	5	-98.47%	
Owner Requested Euthanasia	40	5	-87.50%	
Public S/N Clinic - Feline Testing - Cats Tested	2	0	-100.00%	
Public S/N Clinic - Microchips Implanted	22	0	-100.00%	
Public S/N Clinic - Surgeries	97	0	-100.00%	
Public S/N Clinic - Animals Vaccinated	76	0	-100.00%	
Deworming	0.4			
	31	0	-100.00%	
FeLV	5	0	-100.00% -100.00%	
FeLV Rabies	5 71			
	5	0	-100.00%	
Rabies  Vaccine Clinic - Microchips Implanted  Vaccine Clinic - Animals Tested	5 71	0	-100.00% -100.00%	
Rabies Vaccine Clinic - Microchips Implanted	5 71 18 4 4	0 0 0	-100.00% -100.00% -100.00% -100.00% -100.00%	
Rabies  Vaccine Clinic - Microchips Implanted  Vaccine Clinic - Animals Tested	5 71 18 4	0 0 0 0	-100.00% -100.00% -100.00% -100.00%	
Rabies Vaccine Clinic - Microchips Implanted Vaccine Clinic - Animals Tested FELV/FIV	5 71 18 4 4	0 0 0 0	-100.00% -100.00% -100.00% -100.00% -100.00%	
Rabies Vaccine Clinic - Microchips Implanted Vaccine Clinic - Animals Tested FELV/FIV Vaccine Clinic - Animals Vaccinated Deworming FeLV	5 71 18 4 4 187	0 0 0 0 0	-100.00% -100.00% -100.00% -100.00% -100.00%	
Rabies Vaccine Clinic - Microchips Implanted Vaccine Clinic - Animals Tested FELV/FIV Vaccine Clinic - Animals Vaccinated Deworming	5 71 18 4 4 187 103 11	0 0 0 0 0 0	-100.00% -100.00% -100.00% -100.00% -100.00% -100.00%	
Rabies Vaccine Clinic - Microchips Implanted Vaccine Clinic - Animals Tested FELV/FIV Vaccine Clinic - Animals Vaccinated Deworming FeLV	5 71 18 4 4 187 103	0 0 0 0 0 0 0	-100.00% -100.00% -100.00% -100.00% -100.00% -100.00% -100.00% -100.00%	
Rabies Vaccine Clinic - Microchips Implanted Vaccine Clinic - Animals Tested FELV/FIV Vaccine Clinic - Animals Vaccinated Deworming FeLV FRCPC	5 71 18 4 4 187 103 11	0 0 0 0 0 0 0 0	-100.00% -100.00% -100.00% -100.00% -100.00% -100.00% -100.00% -100.00% -100.00%	



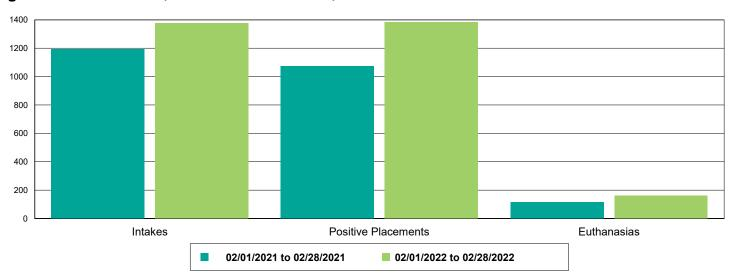
#### Dog Intakes, Positive Placements, and Euthanasias



#### Cat Intakes, Positive Placements, and Euthanasias

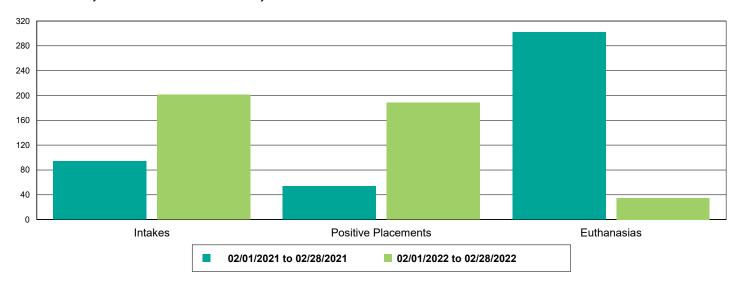


#### Dogs And Cats Intakes, Positive Placements, and Euthanasias





#### Other Intakes, Positive Placements, and Euthanasias





### Live Release, Euthanasia, and Adoption Return Rates

	02/01/21 to 02/28/21	02/01/22 to 02/28/22	Percent Change
risdictions			
Total			
Live Release Rate	72.38%	87.34%	20.66%
Euthanasia Rate	26.85%	10.83%	-59.67%
Adoption Return Rate	8.50%	3.58%	-57.86%
Dogs and Cats			
Live Release Rate	89.64%	88.27%	-1.53%
Euthanasia Rate	9.69%	10.20%	5.23%
Adoption Return Rate	9.04%	3.78%	-58.15%
Young (<= 5 mo)			
Live Release Rate	91.58%	90.48%	-1.20%
Euthanasia Rate	5.26%	7.62%	44.76%
Adoption Return Rate	4.29%	0.00%	-100.00%
Adult (>= 6 mo)			
Live Release Rate	89.47%	88.11%	-1.52%
Euthanasia Rate	10.07%	10.38%	3.08%
Adoption Return Rate	9.75%	4.12%	-57.69%
Dogs			
Live Release Rate	91.78%	88.27%	-3.83%
Euthanasia Rate	7.86%	10.29%	30.83%
Adoption Return Rate	9.16%	5.60%	-38.84%
Young (<= 5 mo)			
Live Release Rate	97.37%	87.50%	-10.14%
Euthanasia Rate	2.63%	12.50%	375.00%
Adoption Return Rate	3.70%	0.00%	-100.00%
Adult (>= 6 mo)			
Live Release Rate	91.52%	88.30%	-3.52%
Euthanasia Rate	8.11%	10.20%	25.80%
Adoption Return Rate	9.58%	5.86%	-38.86%
Cats			
Live Release Rate	84.35%	88.28%	4.66%
Euthanasia Rate	14.20%	10.02%	-29.46%
Adoption Return Rate	8.75%	0.72%	-91.72%
Young (<= 5 mo)			
Live Release Rate	87.72%	92.31%	5.23%
Euthanasia Rate	7.02%	4.62%	-34.23%
Adoption Return Rate	4.65%	0.00%	-100.00%
Adult (>= 6 mo)			
Live Release Rate	83.68%	87.72%	4.82%
Euthanasia Rate	15.63%	10.78%	-31.03%
Adoption Return Rate	10.26%	0.85%	-91.70%
Others			
Live Release Rate	15.00%	81.03%	440.23%
Euthanasia Rate	83.89%	15.09%	-82.02%
	2.17%	2.61%	20.26%



Young (<= 5 mo)			
Live Release Rate	0.00%	57.89%	5,789.47%
Euthanasia Rate	0.00%	21.05%	2,105.26%
Adoption Return Rate	0.00%	0.00%	0.00%
Adult (>= 6 mo)			
Live Release Rate	15.00%	83.10%	453.99%
Euthanasia Rate	83.89%	14.55%	-82.65%
Adoption Return Rate	2.17%	2.80%	28.67%